


# **Session I Presentations**

# ESA-listed Indo-Pacific Corals Recovery Planning Workshop May 2021





# Coral Listings & Introduction to Recovery Planning

**ESA-listed Indo-Pacific Reef Corals** 

Chelsey Young, NOAA Fisheries Pacific Islands Regional Office Honolulu, Hawaii, May 2021

#### **Outline**

- · Listing background
- What is Recovery?
- What is a Recovery Plan?
- Types of Plans
- What are Recovery Criteria?
- What is a Recovery Action?
- What if We Don't Know?
- Who implements recovery plans?



Acropora lokani (Photo by Charlie Veron, Corals of the World)



#### **Listing Background for 15 Indo-Pacific Corals**

- CBD petitioned NMFS to list 83 species of reef-building corals in 2009
- These species were selected by the petitioners because they were presumed to be located in U.S. waters and listed on the IUCN Red List
- In 2014 NMFS published a final rule to list 15 Indo-Pacific corals as threatened



Acropora retusa (Photo by Charlie Veron, Corals of the World)




U.S. Department of Commerce | National Oceanic and Atmospheric Administration | NOAA Fisheries | Page 3

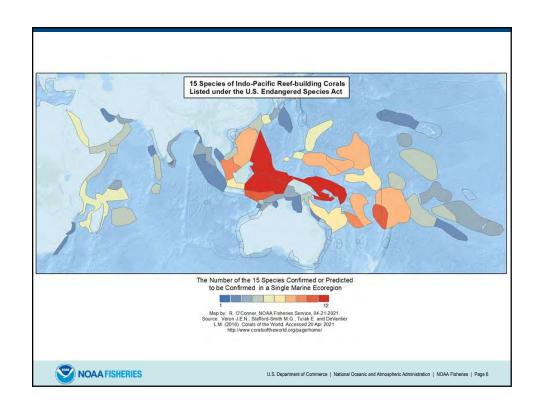
# ESA Section 4(a)(1) Listing—Based on 5 Factors

- A. Present or threatened destruction, modification or curtailment of habitat or range
- B. Overuse for commercial, recreational, scientific, or educational purposes
- C. Disease or predation
- D. Inadequacy of existing regulatory mechanisms
- E. Other natural or manmade factors affecting its continued existence



U.S. Department of Commerce | National Oceanic and Atmospheric Administration | NOAA Fisheries | Page 4





# What is Recovery?

- ESA does not define recovery
- ESA purpose: provide a means whereby the ecosystems which listed species depend may be <u>conserved</u> and to provide a <u>conservation</u> program for these species.
- ESA defines <u>conserve</u> as to use all methods and procedures which are necessary to bring any listed species to the point that the measures of the ESA are no longer necessary.



U.S. Department of Commerce | National Oceanic and Atmospheric Administration | NOAA Fisheries | Page 7

# What is a Recovery Plan?


- ESA requires development and implementation of recovery plans for the conservation and survival of listed species
- We seek the expertise of qualified agencies, institutions, and individuals in developing and implementing recovery plans
- We seek public comment and peer review on draft or revised recovery plans

\*\*Recovery plans are **NOT** regulatory \*\*

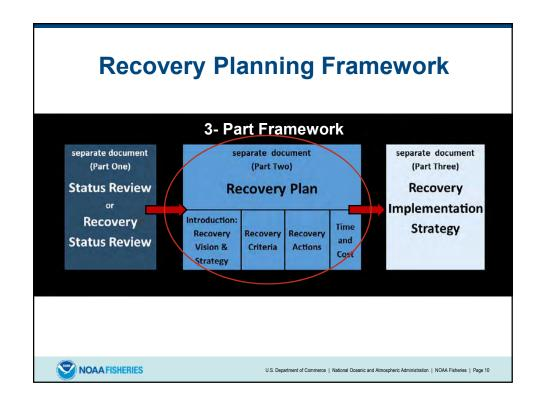


#### What do Recovery Plans do?

- Provide a roadmap and metrics (criteria) to improve species status so it can be delisted
- Help identify, organize, coordinate and prioritize recovery actions to achieve the criteria
- Provide a tool to monitor recovery progress and adapt management
- Identify potential partners and funding sources to facilitate recovery
- Provide communication and outreach





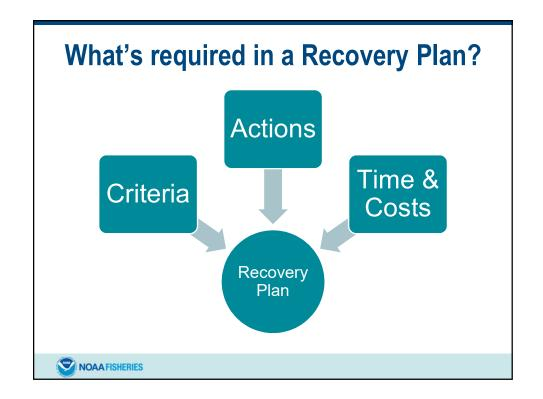


# **Types of Recovery Plans**

- Single species
- Multi-species
- Ecosystem
  - Several listed species in a shared biotic community rely on protection and/or restoration of their ecosystem to reach recovery
  - The biological connection between the ecosystem and the listed species should be clearly described
  - Recovery objectives and criteria must be provided on a species-by-species basis, although ecosystem-based criteria may be included as well



U.S. Department of Commerce | National Oceanic and Atmospheric Administration | NOAA Fisheries | Page 11





Spell out the anticipated conditions for the species to achieve recovery and for delisting to occur through the rulemaking process.

What does the species and its ecosystem look like when threats have been addressed to the point that it no longer meets the definition of endangered or threatened?





#### Must be...

- Objective
- Measurable

Demographic-based [strongly recommended]
Threats-based [required]



# Demographic/Biological-based Criteria [Strongly Recommended]

link to the species' status and trends and incorporate fundamental conservation principles:

- sufficient population trends/productivity, habitat health to withstand natural variation and stochastic events
- sufficient number of populations distributed and connected across different habitat types, where appropriate to withstand catastrophic events
- sufficient population size and diversity (geographic, ecological, genetic, morphological, behavioral, life-history variation) to preserve evolutionary capacity



#### **Threats-based Criteria [REQUIRED]**

Address the 4(a)(1) factors that led to the listing of the species and (ideally) should be connected to biological-based criteria:

- Threats-based criteria must be focused on adequate reduction or elimination of a threat and designed to facilitate the species' ability to reach the demographic criteria (i.e., must provide for a species response necessary to achieve recovery)
- Address reduction in both the level and extent of the threat needed to reach demographic or habitat-based recovery criteria

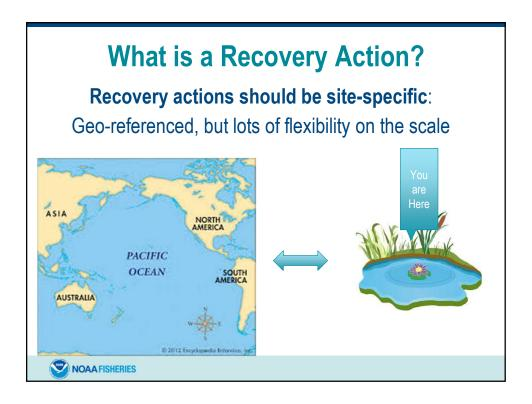


# What is a Recovery Action?

Actions identified in a recovery plan to be taken to conserve, protect, manage, restore, and enhance species and their habitats, and most of all avoid or minimize threats.

- Biological-based: Actions that would achieve the metric identified in the criteria (e.g., actions to monitor, evaluate, and support species life history needs—breeding, feeding, sheltering, nesting, brooding, dispersal, migratory needs).
- Threats-based: Actions that address 4(a)(1) factors influencing the species viability (i.e., circumstances that contributed to the listing of the species or have since been negatively affecting the species and or its habitat).





#### **Recovery Actions & Examples**

- Measures to reduce, abate, eliminate threats
  - Develop and implement environmentally sound mechanisms to reduce local impacts of temp stress
- Research to fill information gaps
  - Conduct strategic research of species' biology
- Monitoring
  - Monitor species and its environment (population assessment; bleaching events, etc.)
- Active restoration/interventions
  - Conduct active population enhancement of coral species
- Education/Outreach
  - Implement outreach/education strategies for listed corals
- International coordination (global & local)
  - Develop and implement a pilot regional intergovernance plan



Photo: ©NOAA


#### What if We Don't Know?

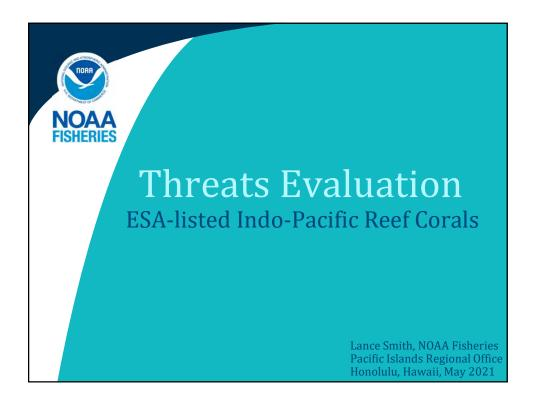
#### **Data Uncertainty**

- Use interim criteria and actions that clearly identify the assumptions and uncertainties
- Refine those criteria and actions as data are collected and evaluated (adaptive management)
- Use surrogate species, where appropriate









#### Outline

- 1. Global Climate Change
- 2. Threats to the 15 Listed Spp.
- 3. What is Needed for Recovery

NOAA FISHERIES

Page 2 U.S. Department of Commerce | National Oceanic and Atmospheric Administration | National Marine Fisheries Service

#### 1. Global Climate Change

- Increasing concentrations of anthropogenic greenhouse gases (GHGs) in the atmosphere since about 1850, and subsequent warming of the earth, acidification of the oceans, rising sea-levels, and other impacts.
- Root cause of the most important threats to the 15 listed corals.

Page 3 U.S. Department of Commerce | National Oceanic and Atmospheric Administration | National Marine Fisheries Service



#### 1. Global Climate Change

Key points:



Page 4 U.S. Department of Commerce | National Oceanic and Atmospheric Administration | National Marine Fisheries Service

#### 1. Global Climate Change

#### Key points:

1. Observed global warming from the "pre-industrial" period (1850-1900) to 2020.

5 U.S. Department of Commerce | National Oceanic and Atmospheric Administration | National Marine Fisheries Service



# 1. Global Climate Change

#### Key points:

- 1. Observed global warming from the "pre-industrial" period (1850-1900) to 2020.
- 2. Efforts to control climate change by reducing anthropogenic GHG emissions.



age 6 U.S. Department of Commerce | National Oceanic and Atmospheric Administration | National Marine Fisheries Service

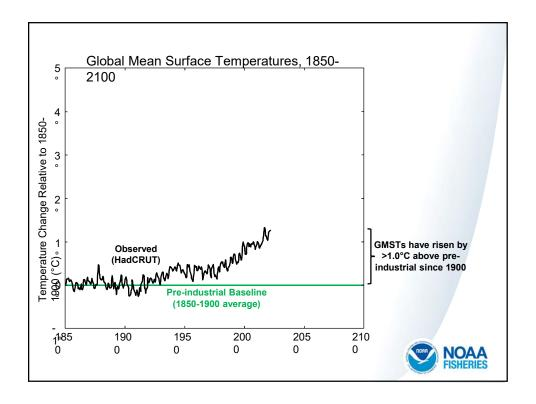
# 1. Global Climate Change

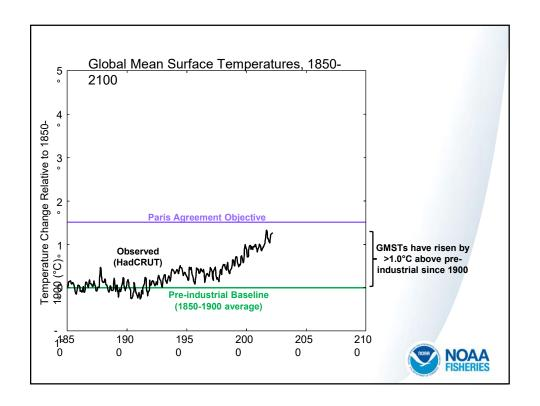
#### Key points:

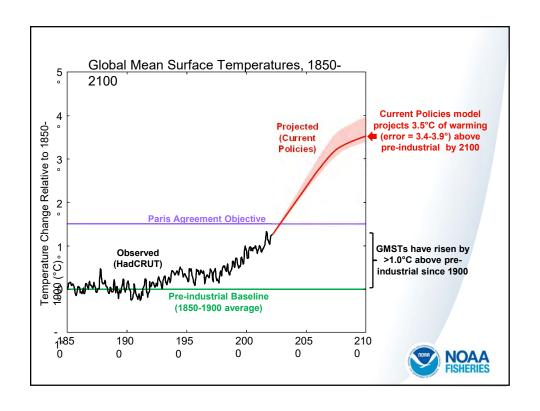
- 1. Observed global warming from the "pre-industrial" period (1850-1900) to 2020.
- 2. Efforts to control climate change by reducing anthropogenic GHG emissions.
- 3. Projected additional global warming, 2021-2100.

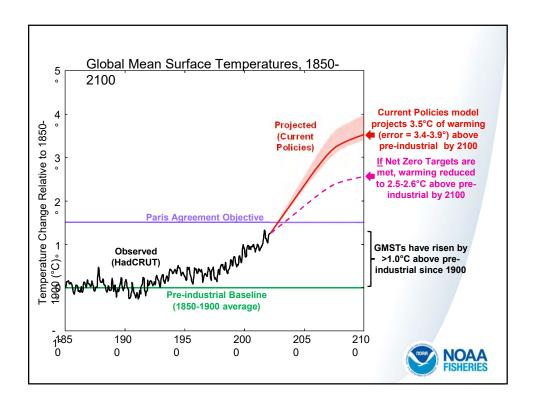
Page 7 U.S. Department of Commerce | National Oceanic and Atmospheric Administration | National Marine Fisheries Service











- Ocean warming
- Ocean acidification
- Fishing
- Land-based sources of pollution
- Coral disease
- Predation
- Collection & Trade
- Sea-level rise
- Other threats
- Interactions of Threats

Page 12 U.S. Department of Commerce | National Oceanic and Atmospheric Administration | National Marine Fisheries Service



- Ocean warming
- Ocean acidification
- Fishing
- Land-based sources of pollution
- Coral disease
- Predation
- Collection & Trade
- Sea-level rise
- Other threats
- Interactions of Threats

Regulatory
Mechanisms
(treaties, laws,
regulations)



Page 13 U.S. Department of Commerce | National Oceanic and Atmospheric Administration | National Marine Fisheries Service

# 2. Threats to the 15 Listed Spp.

- Ocean warming
  - Observed ocean warming and coral bleaching (historical)



age 14 U.S. Department of Commerce | National Oceanic and Atmospheric Administration | National Marine Fisheries Service

- Ocean warming
  - Observed ocean warming and coral bleaching (historical)
  - Projected ocean warming and coral bleaching from now to 2100:
    - Continuation of Current Policies = widespread annual severe bleaching by mid-21<sup>st</sup> century.



Page 15 U.S. Department of Commerce | National Oceanic and Atmospheric Administration | National Marine Fisheries Service

# 2. Threats to the 15 Listed Spp.

- Ocean warming
  - Observed ocean warming and coral bleaching (historical)
  - Projected ocean warming and coral bleaching from now to 2100:
    - Continuation of Current Policies = widespread annual severe bleaching by mid-21<sup>st</sup> century.
    - If Net Zero Targets are met = postponement but not avoidance of widespread annual severe bleaching.



age 16 U.S. Department of Commerce | National Oceanic and Atmospheric Administration | National Marine Fisheries Service

- Ocean warming
  - Observed ocean warming and coral bleaching (historical)
  - Projected ocean warming and coral bleaching from now to 2100:
    - Continuation of Current Policies = widespread annual severe bleaching by mid-21<sup>st</sup> century.
    - If Net Zero Targets are met = postponement but not avoidance of widespread annual severe bleaching.
    - Bottom Line: Meeting Net Zero Targets postpones impacts; further reductions in GHG emissions are essential to avoid severe & widespread impacts.

Page 17 U.S. Department of Commerce | National Oceanic and Atmospheric Administration | National Marine Fisheries Service



#### 2. Threats to the 15 Listed Spp.

- Ocean acidification (OA)
  - Observed changes in ocean pH & aragonite saturation state, and impacts on reef-building corals and coral reefs (historical).



Page 18 U.S. Department of Commerce | National Oceanic and Atmospheric Administration | National Marine Fisheries Service

- Ocean acidification (OA)
  - Observed changes in ocean pH & aragonite saturation state, and impacts on reef-building corals and coral reefs (historical).
  - Projected OA and impacts on reef-building corals and coral reefs from now to 2100:
    - Continuation of Current Policies = major reductions in coral calcification and increases in reef erosion.



Page 19 U.S. Department of Commerce | National Oceanic and Atmospheric Administration | National Marine Fisheries Service

# 2. Threats to the 15 Listed Spp.

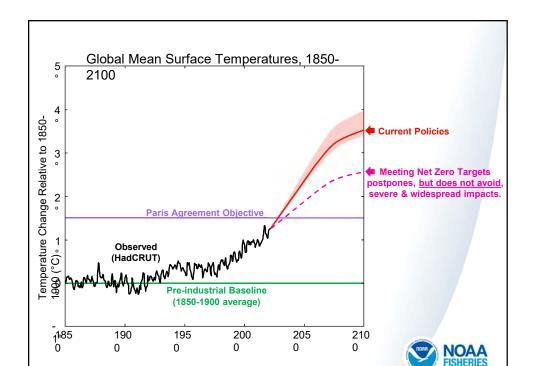
- Ocean acidification (OA)
  - Observed changes in ocean pH & aragonite saturation state, and impacts on reef-building corals and coral reefs (historical).
  - Projected OA and impacts on reef-building corals and coral reefs from now to 2100:
    - Continuation of Current Policies = major reductions in coral calcification and increases in reef erosion.
    - If Net Zero Targets are met = postponement but not avoidance of severe & widespread OA impacts.



Page 20 U.S. Department of Commerce | National Oceanic and Atmospheric Administration | National Marine Fisheries Service

- Ocean acidification (OA)
  - Observed changes in ocean pH & aragonite saturation state, and impacts on reef-building corals and coral reefs (historical).
  - Projected OA and impacts on reef-building corals and coral reefs from now to 2100:
    - Continuation of Current Policies = major reductions in coral calcification and increases in reef erosion.
    - If Net Zero Targets are met = postponement but not avoidance of severe & widespread OA impacts.
    - Bottom Line: Meeting Net Zero Targets postpones impacts; further reductions in GHG emissions are essential to avoid severe & widespread impacts.

Page 21 U.S. Department of Commerce | National Oceanic and Atmospheric Administration | National Marine Fisheries Service



- Ocean warming very high
- · Ocean acidification high
- Fishing
- · Land-based sources of pollution
- Coral disease
- Predation
- Collection & Trade
- Sea-level rise
- Other threats
- Interactions of Threats



Page 23 U.S. Department of Commerce | National Oceanic and Atmospheric Administration | National Marine Fisheries Service

# 2. Threats to the 15 Listed Spp.

- Fishing
  - Observed direct and indirect effects of fishing (historical).



Page 24 U.S. Department of Commerce | National Oceanic and Atmospheric Administration | National Marine Fisheries Service

- Fishing
  - Observed direct and indirect effects of fishing (historical).
  - Projected direct and indirect effects of fishing from now to 2100:
    - May be partially limited by growing regulatory mechanisms (e.g., bans of destructive fishing, better fishing regulations, and more/larger MPAs).

Page 25 U.S. Department of Commerce | National Oceanic and Atmospheric Administration | National Marine Fisheries Service



# 2. Threats to the 15 Listed Spp.

- Fishing
  - Observed direct and indirect effects of fishing (historical).
  - Projected direct and indirect effects of fishing from now to 2100:
    - May be partially limited by growing regulatory mechanisms (e.g., bans of destructive fishing, better fishing regulations, and more/larger MPAs).
    - Likely exacerbated by continued growth of human populations and demand for fish, as well as numerous technological improvements.
    - Bottom line = increase in direct and indirect effects of fishing.

Page 26 U.S. Department of Commerce | National Oceanic and Atmospheric Administration | National Marine Fisheries Service

- Land-based Sources of Pollution
  - Observed effects of land-based sediment, nutrients, and contaminants (historical).



Page 27 U.S. Department of Commerce | National Oceanic and Atmospheric Administration | National Marine Fisheries Service

# 2. Threats to the 15 Listed Spp.

- Land-based Sources of Pollution
  - Observed effects of land-based sediment, nutrients, and contaminants (historical).
  - Projected effects of land-based sediment, nutrients, and contaminants from now to 2100:
    - May be partially limited by growing regulatory mechanisms (e.g., better land, urban, trash mgt & regulations, more/larger terrestrial protected areas).



Page 28 U.S. Department of Commerce | National Oceanic and Atmospheric Administration | National Marine Fisheries Service

- Land-based Sources of Pollution
  - Observed effects of land-based sediment, nutrients, and contaminants (historical).
  - Projected effects of land-based sediment, nutrients, and contaminants from now to 2100:
    - May be partially limited by growing regulatory mechanisms (e.g., better land management & regulations, terrestrial protected areas).
    - Likely exacerbated by continued growth of human populations, industrialization, and land development.
    - Bottom line = increases in land-based sources of sediment, nutrients, and contaminants.

Page 29 U.S. Department of Commerce | National Oceanic and Atmospheric Administration | National Marine Fisheries Service



#### 2. Threats to the 15 Listed Spp.

- Ocean warming very high
- Ocean acidification high
- · Fishing medium
- · Land-based sources of pollution medium
- Coral disease
- Predation
- Collection & Trade
- Sea-level rise
- Other threats
- Interactions of Threats

Page 30 U.S. Department of Commerce | National Oceanic and Atmospheric Administration | National Marine Fisheries Service



- Ocean warming very high
- Ocean acidification high
- Fishing medium
- · Land-based sources of pollution medium
- Coral disease medium
- Predation low
- Collection & Trade low
- Sea-level rise low
- Other threats low
- Interactions of Threats



Page 31 U.S. Department of Commerce | National Oceanic and Atmospheric Administration | National Marine Fisheries Service

#### 2. Threats to the 15 Listed Spp.

- Ocean warming very high
- Ocean acidification high
- Fishing medium
- · Land-based sources of pollution medium
- Coral disease medium
- Predation low
- Collection & Trade low
- Sea-level rise low
- Other threats low
- · Interactions of Threats unknown but

likely very important

- Ocean warming veny high
- Ocean acidification high
- Fishing medium
- Land-based sources of pollution medium
- Coral disease medium Regulatory
- Predation low

Mechanisms

- Collection & Trade low (treaties, laws,
- Sea-level rise low

regulations)

- Other threats low
- Interactions of Threats unknown but

likely very important

#### 2. Threats to the 15 Listed Spp.

A species' response to a threat currently and in the foreseeable future depends on:

Susceptibility + Exposure = Vulnerability



Page 34 U.S. Department of Commerce | National Oceanic and Atmospheric Administration | National Marine Fisheries Service

- Recovery implications:
  - · Current outlook for threats precludes recovery



Page 35 U.S. Department of Commerce | National Oceanic and Atmospheric Administration | National Marine Fisheries Service

# 3. What is Needed for Recovery

- Recovery implications:
  - · Current outlook for threats precludes recovery
  - · Recovery requires controlling climate change

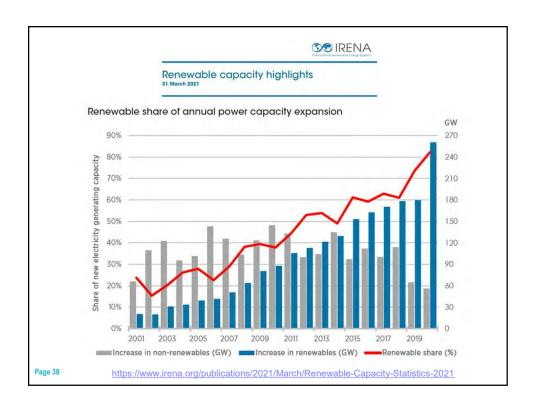


age 36 U.S. Department of Commerce | National Oceanic and Atmospheric Administration | National Marine Fisheries Service

- Recovery implications:
  - · Current outlook for threats precludes recovery
  - · Recovery requires controlling climate change
- Positive Signs:
  - · Sharp increase in renewable energy



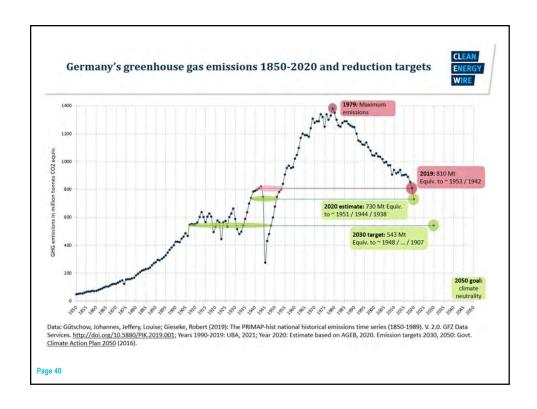
Page 37 U.S. Department of Commerce | National Oceanic and Atmospheric Administration | National Marine Fisheries Service



- Recovery implications:
  - · Current outlook for threats precludes recovery
  - · Recovery requires controlling climate change
- · Positive Signs:
  - · Sharp increase in renewable energy
  - · Real world examples of reductions in GHG emissions



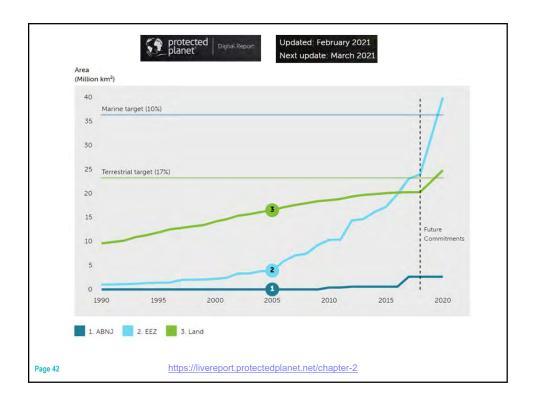
Page 39 U.S. Department of Commerce | National Oceanic and Atmospheric Administration | National Marine Fisheries Service



- Recovery implications:
  - · Current outlook for threats precludes recovery
  - · Recovery requires controlling climate change
- Positive Signs:
  - · Sharp increase in renewable energy
  - Real world examples of reductions in GHG emissions
  - · Recent growth in protected areas



Page 41 U.S. Department of Commerce | National Oceanic and Atmospheric Administration | National Marine Fisheries Service



- Recovery implications:
  - · Current outlook for threats precludes recovery
  - · Recovery requires controlling climate change
- Positive Signs:
  - · Sharp increase in renewable energy
  - Real world examples of reductions in GHG emissions
  - · Recent growth in protected areas

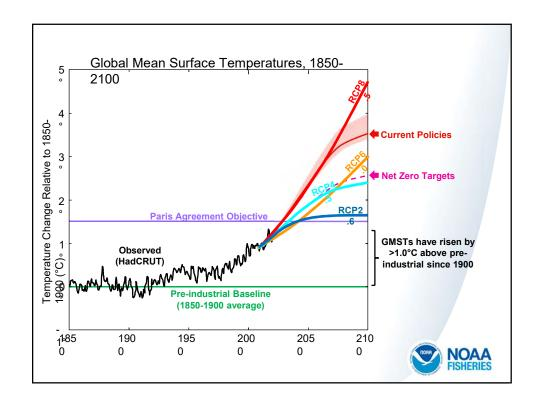
#### Questions?

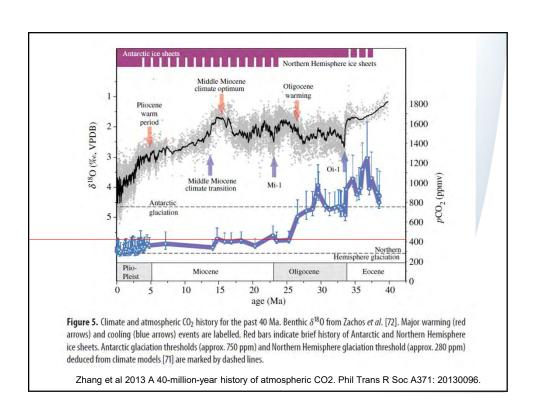


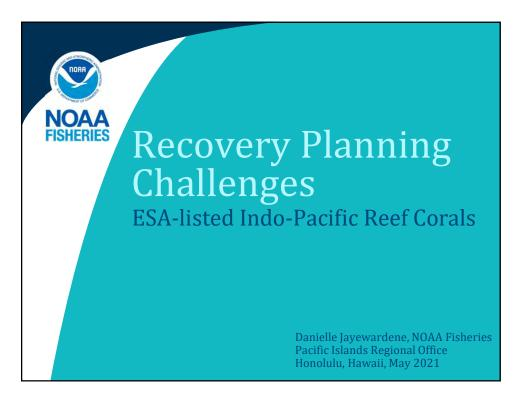
Page 43 U.S. Department of Commerce | National Oceanic and Atmospheric Administration | National Marine Fisheries Service

Intentionally blank







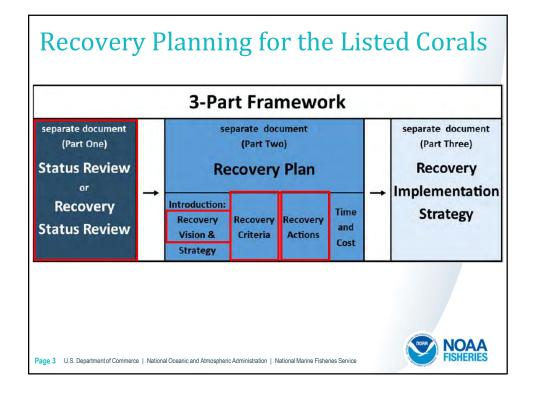


### Outline

- \*Working Draft\*
  - Recovery Vision
  - Recovery Goals
  - Recovery Objectives
- Recovery planning challenges
- Proposed approaches to address challenges (intro)

NOAA FISHERIES

Page 2 U.S. Department of Commerce | National Oceanic and Atmospheric Administration | National Marine Fisheries Service



### **DRAFT Recovery Vision**

Populations of listed Indo-Pacific reef corals will be present and viable throughout as much of their historical ranges as future global- and local-scale environmental changes will allow, and may expand their ranges into new locations with more favorable habitat conditions in the future. The listed corals, and the coral reef ecosystems upon which they depend, will experience low levels of threats and will show increased resilience to global environmental changes.

Page 4 U.S. Department of Commerce | National Oceanic and Atmospheric Administration | National Marine Fisheries Service



### **DRAFT** Recovery Goals

Protect self-sustaining populations throughout as much of the species' geographic and ecological ranges as possible, and conserve the coral ecosystem upon which the species depend, while sufficiently abating threats to warrant delisting of the species.

**Draft Interim Goal:** Prevent the species from reaching endangered status.





## **DRAFT** Recovery Objectives

**Objective 1:** Ensure population viability of each species

**Objective 2:** Eliminate or sufficiently abate global and local threats to the species and the ecosystems upon which they depend

Page 6 U.S. Department of Commerce | National Oceanic and Atmospheric Administration | National Marine Fisheries Service

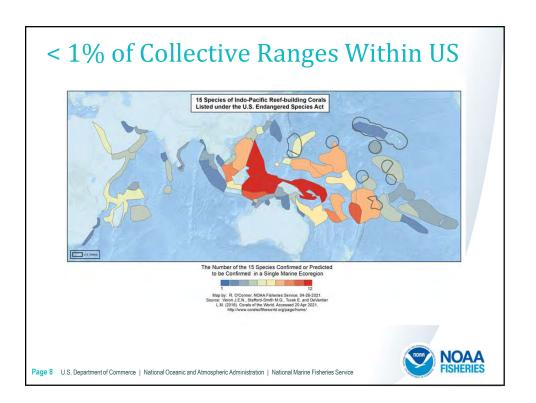


# **Corals Recovery Planning Challenges**

- 1. < 1% of collective ranges occurs within US waters
- 2. Limited species-specific information
- 3. Species identification uncertainty
- 4. Changing taxonomy
- 5. Importance of climate change threats
- 6. Many additional local threats
- 7. Recovery timeframe

Page 7 U.S. Department of Commerce | National Oceanic and Atmospheric Administration | National Marine Fisheries Service





### **Limited Species-Specific Information**


- Geographic and depth distribution information available, but many ecoregions have not been extensively surveyed
- Some abundance information available for some species in some ecoregions, but almost no time-series abundance data for any
- Most assumptions about susceptibilities, exposures, and vulnerabilities to threats inferred from genus-level information

Page 9 U.S. Department of Commerce | National Oceanic and Atmospheric Administration | National Marine Fisheries Service



### **Species Identification Uncertainty**







Photos copyright Doug Fenner. Source Fenner and Burdick 2016.

Page 10 U.S. Department of Commerce | National Oceanic and Atmospheric Administration | National Marine Fisheries Service



# Changing Taxonomy The taxonomic classification may change in the future Output Outp


# **Importance of Climate Change Threats**

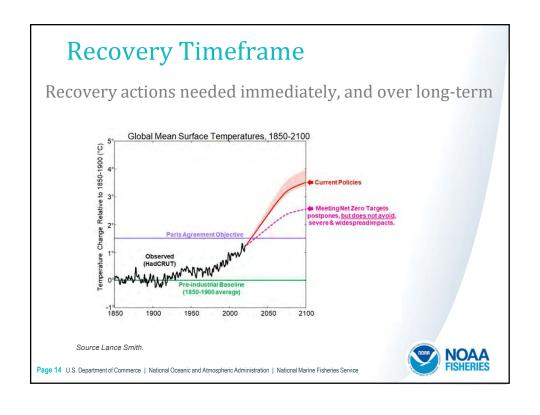
Threat	Observed Trend	Projected Trend	Regulatory Mechanisms	Importance to Extinction Risk
Ocean Warming	Worsened over past few decades, esp. 2014-2017	Increasingly frequent, severe & widespread	Substantial progress in GHG mgt, but still very inadequate	Very High
Ocean Acidification	Worsened over at least past few years	Increasingly severe & widespread	Substantial progress in GHG mgt, but still very inadequate	High
Fishing Effects	Worsened over past few decades in many areas	Increasingly severe & widespread	Substantial progress in fisheries mgt & MPAs, but still inadequate	Medium
Land-based Sources of Pollution/LBSP	Worsened over past few decades in many areas	Increasingly severe & widespread	Some improvement in mgt of LBSP sources, but still inadequate	Medium
Coral Disease	No clear trend, but stressors that lead to disease have increased	Increasingly frequent, severe & widespread	Some improvements in managing stressors, but still inadequate	Medium
Predation	No clear trend, but stressors that lead to disease have increased	Increasingly frequent, severe & widespread	Some improvements in managing stressors, but still inadequate	Low
Sea-level Rise	No clear trend	Gradually increase and broaden	Substantial progress in GHG mgt, but still very inadequate	Low
Collection and Trade	Worsened over past few decades in many areas	Increasingly severe & widespread	Some improvements in mgt & MPAs, but still inadequate	Low
Other Threats	All have likely increased in past few decades in some areas	Increasingly severe & widespread	Some improvements in mgt, but still inadequate	Low
Interactions of Threats	Worsened over past few decades, likely underestimated	Increasingly frequent, severe & widespread	Recent improvements in GHG & local threat mgt, but still inadequate	Unknown but likely significant

Summary of Threats Evaluation. Source NMFS 2021.







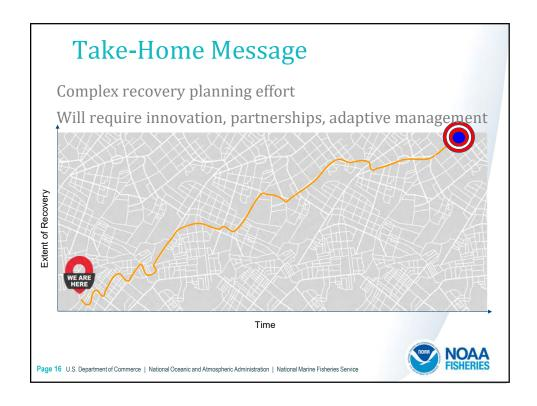


### Approaches to Address Challenges

- Develop an Ecosystem Recovery Plan
- Undertake a Two-pronged Approach to Recovery Actions
- Build on Existing Conservation Efforts
- Identify and Prioritize Management Units

Page 15 U.S. Department of Commerce | National Oceanic and Atmospheric Administration | National Marine Fisheries Service






# Poll




Page 17 U.S. Department of Commerce | National Oceanic and Atmospheric Administration | National Marine Fisheries Service



### **Session II Presentations**

# ESA-listed Indo-Pacific Corals Recovery Planning Workshop May 2021







### Recap Session I: Recovery Planning

- The recovery plan is a road-map for the species recovery
- 3 required components in the recovery plan:
  - Recovery criteria
  - Recovery actions
  - Time and cost estimates
- Broad discretion in developing a feasible and practical recovery plan

Page 3 U.S. Department of Commerce | National Oceanic and Atmospheric Administration | National Marine Fisheries Service



### **Recap Session I:** Poll Results- A recovery plan Session I: Option A Session I: Option B A recovery plan: 31 = A recovery plan: All of the these 📀 Can recommend recovery actions that NOAA does not have Can recommend recovery actions that NOAA does not have the resources and/or authority to implement the resources and/or authority to implement Does not require an agency or entity to implement any particular actions included in the Plan Does not require an agency or entity to implement any particular actions included in the Plan **3**% Can be developed for ESA listed species occurring outside Can be developed for ESA listed species occurring outside **3**% Page 4 U.S. Department of Commerce | National Oceanic and Atmospheric Administration | National Marine Fisheries Service

### Recap Session I: Threats

- Threats ranked (all projected to worsen):
  - Ocean warming very high
  - Ocean acidification high
  - Fishing medium
  - Land-based sources of pollution medium
  - 。 Coral disease medium
  - Predation low
  - Collection & Trade low
  - Sea-level rise low
  - Other threats low
  - Interactions of Threats unknown but likely very important
- Recovery Requires Controlling Climate Change



Page 5 U.S. Department of Commerce | National Oceanic and Atmospheric Administration | National Marine Fisheries Service



### Recap Session I: Challenges

- Several challenges for corals recovery planning:
  - < 1% of collective ranges occur within US waters</p>
  - Limited species-specific information
  - Species identification uncertainty
  - Changing taxonomy
  - Importance of climate change threats
  - Many additional local threats
  - Recovery timeframe
- A complex recovery plan



Page 7 U.S. Department of Commerce | National Oceanic and Atmospheric Administration | National Marine Fisheries Service

# Recap Session I: Poll Results- Greatest Challenge Session I: Option A Session I: Option B In two words, what do you consider the greatest challenge for corals recovery planning? Local Political inaction Local Political In

### Reference PDF (see link)

Working DRAFT Recovery Vision

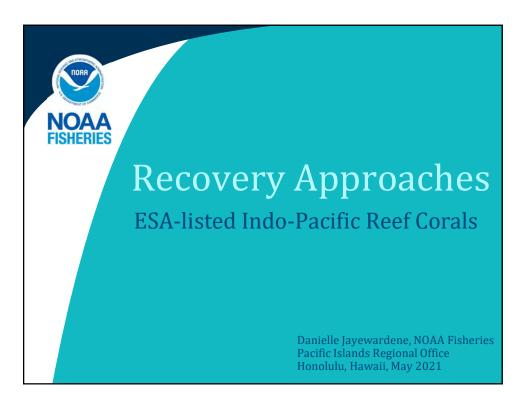
Working DRAFT Recovery Goals

Working DRAFT Recovery Objectives



Page 9 U.S. Department of Commerce | National Oceanic and Atmospheric Administration | National Marine Fisheries Service





# Proposed Recovery Approaches to Address Challenges:

- Develop an Ecosystem Recovery Plan
- Undertake a Two-pronged Approach to Recovery Actions
- Build on Existing Conservation Efforts
- Define Management Units

Page 12 U.S. Department of Commerce | National Oceanic and Atmospheric Administration | National Marine Fisheries Service



### Challenges & Approaches **Ecosystem-**2 Pronged **Build** on Define Approach to **Existing** Management plan Actions **Efforts** Units Ranges largely outside US Sp. specific data deficiency **Species ID Uncertainty Changing Taxonomy Main Climate Change Threat** Many Additional Local Threats **Recovery Timeframe** Page 13 U.S. Department of Commerce | National Oceanic and Atmospheric Administration | National Marine Fisheries Service

### Challenges & Approaches 2 Pronged **Build** on **Define Ecosystem**plan Approach to **Existing** Management Actions **Efforts Units** Ranges largely outside US Sp. specific data deficiency **Species ID Uncertainty Changing Taxonomy Main Climate Change Threat** Many Additional Local Threats **Recovery Timeframe** Page 14 U.S. Department of Commerce | National Oceanic and Atmospheric Administration | National Marine Fisheries Service

### Develop an Ecosystem Recovery Plan

Promote recovery of the listed corals *also* through the conservation and recovery of the coral reef ecosystems upon which they depend.



Page 15 U.S. Department of Commerce | National Oceanic and Atmospheric Administration | National Marine Fisheries Service

### Recovery Plan Approaches:

Single-Species Plan

Species is distinct from other listed species with respect to its habitat requirements and threats, and/or it is the only listed species in its general geographic area

Multi-Species Plan

If two or more species occur in the same geographical area or jurisdiction, and share common threats or management needs

Ecosystem Plan

If several listed species in a shared biotic community rely on the protection and/or restoration of their ecosystem to reach recovery

**Note:** Although the ESA focuses recovery on the individually listed species, the purpose of the ESA also includes conserving the ecosystems upon which listed species depend.

Page 16 U.S. Department of Commerce | National Oceanic and Atmospheric Administration | National Marine Fisheries Service

## Why Ecosystem Recovery Plan


- Similar habitat requirements
- Share common threats and management needs
- Species recovery relies on the protection of their coral reef ecosystems (broad scale view)


Note: the biological connection between the ecosystem and the listed species should be clearly described






# E.g. Single-Species Plans



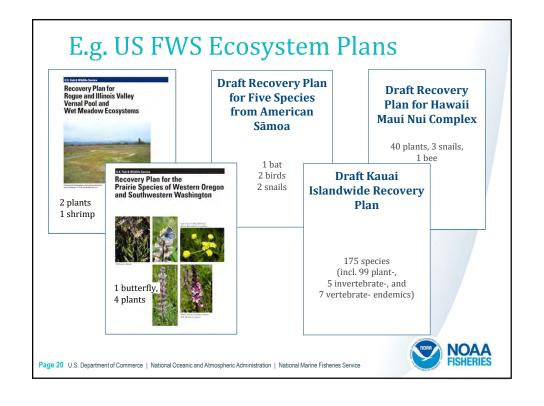




Page 18 U.S. Department of Commerce | National Oceanic and Atmospheric Administration | National Marine Fisheries Service







### **Ecosystem Recovery Plan**

### PROS

- While recovery criteria must be provided on a species-by-species basis, ecosystem-based criteria may be included
- Other reef species in the ecosystems upon which the listed species depend that have not yet been listed may be conserved so that they may not need the protection of the ESA.

### CONS

- o Potentially less effective because less targeted
- $\circ \quad \text{Perception of overreach} \\$

NOAA FISHERIES

Page 21 U.S. Department of Commerce | National Oceanic and Atmospheric Administration | National Marine Fisheries Service

## Challenges & Approaches

	Ecosystem- plan	2 Pronged Approach to Actions	Build on Existing Efforts	Define Management Units
Ranges largely outside US	✓			
Sp. specific data deficiency	✓			
Species ID Uncertainty	✓			
Changing Taxonomy	✓			
Main Climate Change Threat				
Many Additional Local Threats				
Recovery Timeframe				

Page 22 U.S. Department of Commerce | National Oceanic and Atmospheric Administration | National Marine Fisheries Service



### **POLL**

# Which recovery plan approach makes most sense to you?

- Multiple, single-species recovery plans
- One multi-species recovery plan
- An ecosystem recovery plan
- Combination



Page 23 U.S. Department of Commerce | National Oceanic and Atmospheric Administration | National Marine Fisheries Service

## Challenges & Approaches

	Ecosystem- plan	2 Pronged Approach to Actions	Build on Existing Efforts	Define Management Units
Ranges largely outside US				
Sp. specific data deficiency				
Species ID Uncertainty				
Changing Taxonomy				
Main Climate Change Threat				
Many Additional Local Threats				
Recovery Timeframe				

Page 24 U.S. Department of Commerce | National Oceanic and Atmospheric Administration | National Marine Fisheries Service



## Two-Pronged Approach to Actions



Identify large-scale, long-term recovery actions to limit ocean warming and ocean acidification adequately for coral recovery

### **AND**



Identify smaller-scale recovery actions to promote the survival and resilience of these corals in the interim

Page 25 U.S. Department of Commerce | National Oceanic and Atmospheric Administration | National Marine Fisheries Service



### Challenges & Approaches

	Ecosystem- plan	2 Pronged Approach to Actions	Build on Existing Efforts	Define Management Units
Ranges largely outside US				
Sp. specific data deficiency				
Species ID Uncertainty				
Changing Taxonomy				
Main Climate Change Threat		<b>√</b>		
Many Additional Local Threats		<b>√</b>		
Recovery Timeframe		✓		7

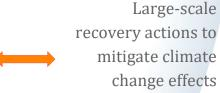
Page 26 U.S. Department of Commerce | National Oceanic and Atmospheric Administration | National Marine Fisheries Service



### **POLL**

For two-pronged approach: what do you think should be the level of emphasis in the recovery plan?

Smaller-scale recovery actions to promote the survival and resilience





Page 27 U.S. Department of Commerce | National Oceanic and Atmospheric Administration | National Marine Fisheries Service

Page 28 U.S. Department of Commerce | National Oceanic and Atmospheric Administration | National Marine Fisheries Service


### Challenges & Approaches **Build** on Define **Ecosystem-**2 Pronged plan Approach to **Existing** Management Actions Units **Efforts** Ranges largely outside US Sp. specific data deficiency **Species ID Uncertainty Changing Taxonomy Main Climate Change Threat** Many Additional Local Threats **Recovery Timeframe**

### **Build on Existing Efforts**

Recommend and prioritize recovery actions building on existing management, conservation and research efforts to the greatest extent possible (where feasible and logical), while also identifying new recovery actions as needed.

NOAA FISHERIES

Page 29 U.S. Department of Commerce | National Oceanic and Atmospheric Administration | National Marine Fisheries Service



### Challenges & Approaches **Ecosystem-**2 Pronged **Build** on Define Approach to **Existing** Management plan Actions **Efforts** Units Ranges largely outside US Sp. specific data deficiency **Species ID Uncertainty Changing Taxonomy Main Climate Change Threat** Many Additional Local Threats **Recovery Timeframe**

### **POLL**

What are some of the key existing management, conservation and research efforts we might build on?

In a few words



Page 32 U.S. Department of Commerce | National Oceanic and Atmospheric Administration | National Marine Fisheries Service

Page 31 U.S. Department of Commerce | National Oceanic and Atmospheric Administration | National Marine Fisheries Service

# Challenges & Approaches

Ecosystem- plan	2 Pronged Approach to Actions	Build on Existing Efforts	Define Management Units
	•	plan Approach to	plan Approach to Existing

Page 33 U.S. Department of Commerce | National Oceanic and Atmospheric Administration | National Marine Fisheries Service

# **Define Management Units**

Define management units (MUs) across the collective geographic range of the 15 listed corals.

A tool; particularly helpful for species that occur across broad geographic ranges in which species might require different management in different regions.




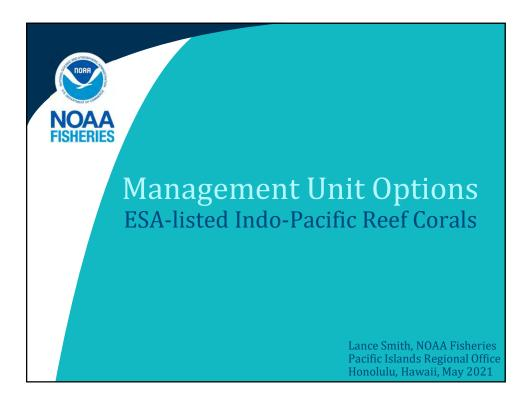
Page 34 U.S. Department of Commerce | National Oceanic and Atmospheric Administration | National Marine Fisheries Service



	Ecosystem- plan	2 Pronged Approach to Actions	Build on Existing Efforts	Define Management Units
Ranges largely outside US				✓
Sp. specific data deficiency				
Species ID Uncertainty				
Changing Taxonomy				
Main Climate Change Threat				
Many Additional Local Threats				<b>1</b>
Recovery Timeframe				

### **SUMMARY:** Challenges & Approaches **Build** on **Define Ecosystem-**2 Pronged plan Approach to **Existing** Management Actions **Efforts** Units Ranges largely outside US Sp. specific data deficiency **Species ID Uncertainty Changing Taxonomy** Main Climate Change Threat Many Additional Local Threats **Recovery Timeframe** Page 36 U.S. Department of Commerce | National Oceanic and Atmospheric Administration | National Marine Fisheries Service





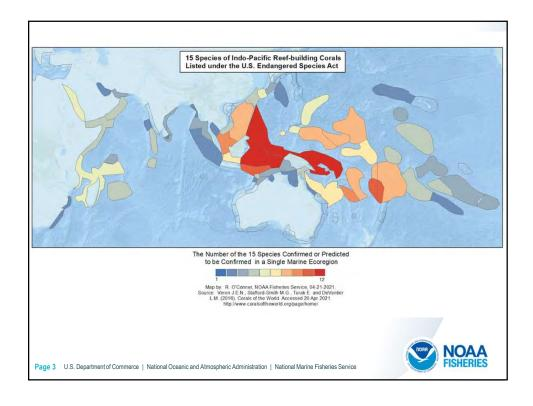
### Management Units Guidance

NMFS Recovery Handbook (2020):

- Threats, management authority, and/or population viability may differ across geographic areas requiring tailored management actions.
- Each Management Unit (MU) is not necessarily essential to the conservation of the species, in contrast to Recovery Units.



Page 2 U.S. Department of Commerce | National Oceanic and Atmospheric Administration | National Marine Fisheries Service



# Our Goals for Management Units

- Develop one MU system that can be applied to all 15 listed species.
- The MU system needs to be set up in a way that recovery criteria can be applied to the MUs.
- Keep it practical (e.g., easily explained & understood, not too many MUs, etc.).



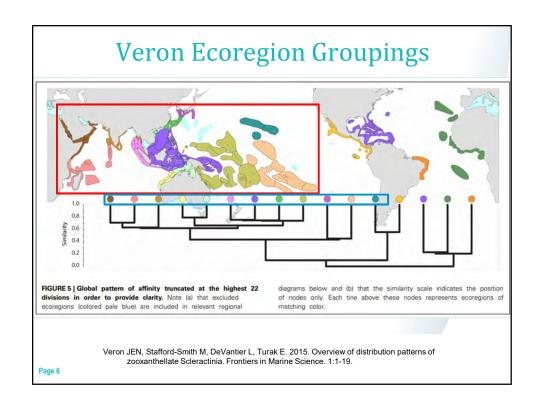
Page 4 U.S. Department of Commerce | National Oceanic and Atmospheric Administration | National Marine Fisheries Service

### Some MU Options

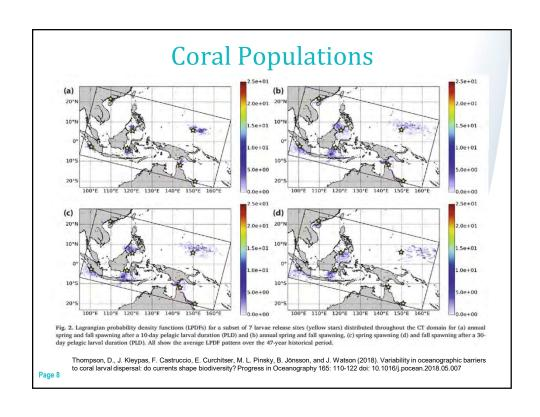
- Coral ecoregions
- Coral populations
- Exclusive Economic Zones
- Other possibilities?

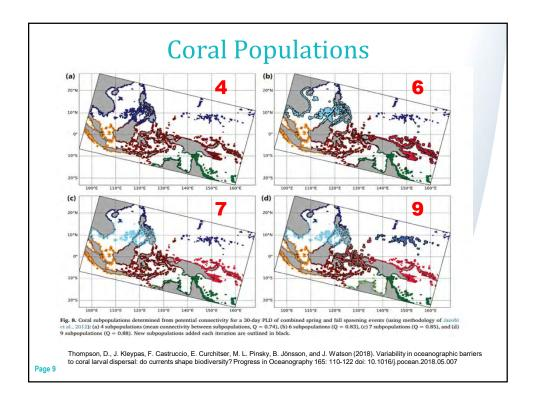



Page 5 U.S. Department of Commerce | National Oceanic and Atmospheric Administration | National Marine Fisheries Service



# Veron Ecoregion Groupings The 12 ecoregion groups (Veron et al. 2015) where the 15 ESA-listed corals occur, and the numbers of listed species in each. U.S. Waters Veron JEN, Stafford-Smith M, DeVantier L, Turak E. 2015. Overview of distribution patterns of zooxanthellate Scleractinia. Frontiers in Marine Science. 1:1-19.











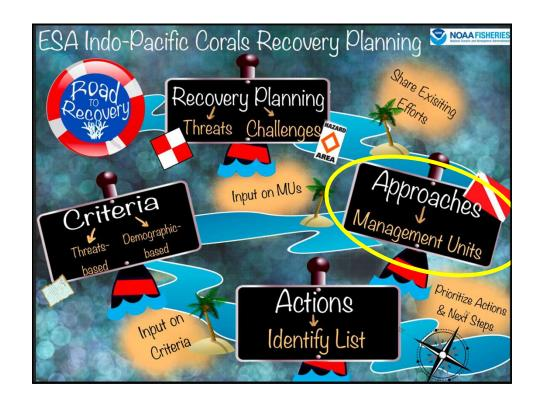
# Our Goals for Management Units

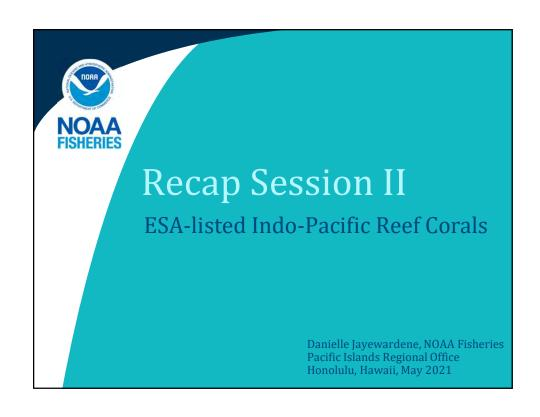
- Develop one MU system that can be applied to all 15 listed species.
- The MU system needs to be set up in a way that recovery criteria can be applied to the MUs.
- Keep it practical (e.g., easily explained & understood, not too many MUs, etc.).

## **Session III Presentations**

## ESA-listed Indo-Pacific Corals Recovery Planning Workshop May 2021







### Recap: Overview of Recovery Approaches

	Ecosystem- plan	2 Pronged Approach to Actions	Build on Existing Efforts	Define Management Units
Ranges largely outside US	✓		✓	<b>✓</b>
Sp. specific data deficiency	✓			
Species ID Uncertainty	✓			
Changing Taxonomy	✓			
Main Climate Change Threat		✓	✓	
Many Additional Local Threats		✓	✓	<b>✓</b>
Recovery Timeframe		✓	<b>√</b>	

Page 3 U.S. Department of Commerce | National Oceanic and Atmospheric Administration | National Marine Fisheries Service



### Develop an Ecosystem Recovery Plan

#### Why:

- Listed corals have similar habitat requirements
- Listed corals share common threats and management needs
- Eco plan promotes recovery through protection of the ecosystem
- Eco plan helps address scale and species info challenges

#### Pros:

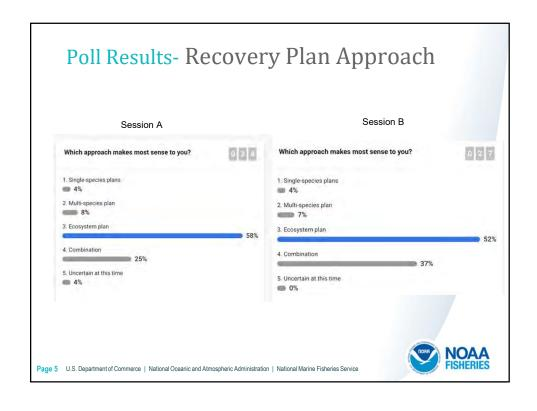
- Can include ecosystem-criteria
- Potential benefit to non-listed species

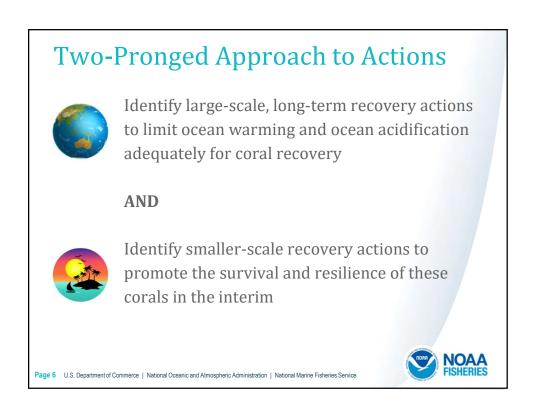
#### Cons:

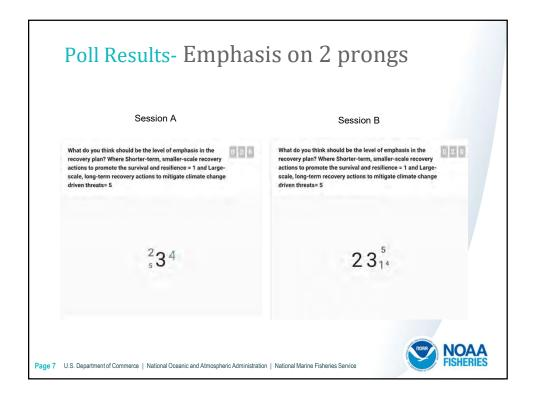
- Potentially less effective because less targeted
- Perception of overreach

Page 4 U.S. Department of Commerce | National Oceanic and Atmospheric Administration | National Marine Fisheries Service









## **Build on Existing Efforts**

Include and prioritize recovery actions building on existing efforts

+ Identify new recovery actions as needed



Page 8 U.S. Department of Commerce | National Oceanic and Atmospheric Administration | National Marine Fisheries Service

### Poll Results- Key Efforts To Build On

-Growing field of knowledge regarding "resist, accept, direct" approaches to managing ecosystem transitions

RRAP

-Experience of our Australian colleagues in management of the great barrier reef ecosystem

-The American Samoa Ocean Plan has a section about sustainability, It's very action-specific, but there might be parts of it that could inform any actions of the REcovery Plan, such as mapping effort and data collection push. The first goal of the ASOP is healthy coastal and ocean ecosystems.

-Tracking populations trends

-Pacific Jurisdiction Restoration Plans

- Us Climate Fisheries Initiative -Improve Restoration success

-Public and private restorations efforts

-Vulnerability

-Existing fishery management plans (MSA and local)

-Everglades Restoration project (which includes the Florida Keys and Biscayne Bay coral ecosystems as well as 105 other T/E species)

-Species location identification

-Coral resilience and vulnerability assessments

-Partnering and support with regional recovery efforts

-Coral Reef Conservation Program

-MPA management capacity building outside of the US (e.g. with CTI-CFF)

-Research on optimizing restoration tracking of population trends (need much more of this)

-Elements of the National Academies studies

-Existing MPAs in coral diverse areas

-Biden administration's GHG reduction efforts

-Paris Climate agreement

-Build upon Acropora recovery plan

-Advances in restoration methods for resilience

-Coral Restoration Consortium

-Acropora recovery plan -Great Barrier Reef

efforts
-NAS Active Intervention

-US climate inundation Climate Initiative -Restoration Planning

-MPAs

-Project Phoenix Coral taxonomy work in Pacific Loads of coral restoration projects around the South PAcific- can assist with reading breeding populations

-MPA expansion program in Sri Lanka

-Might look at Maui DOFAM's current effort to ID key habitat areas of 300+ terrestrial species using spatial optimization and key management using return on investment

systems
-Increasing community
sustainability and
resilience- get locals
involved

-Reducing sedimentation and overexploitation of herbivores (improve coral recruitment) -Better information on distributions & abundance

-Citizen science monitoring of reefs in the Philippines Use local plans for the natural resources plan from CNMI, Guam and KWaj

-Spatial data on variability in coral stress

-Territorial restoration plans

-Monitoring

-Study coral rehab and growth in Australia

-Taxonomic revisions and more accurate population status assessments

-Draft US coral Jurisdiction Coral Restoration Plans

-Range shifts?

-Marine protected areas



Page 9 U.S. Department of Commerce | National Oceanic and Atmospheric Administration | National Marine Fisheries Service

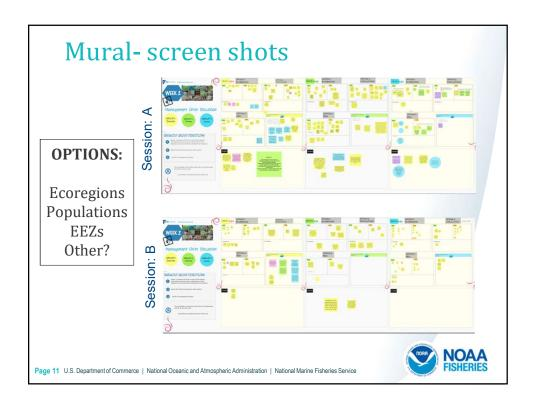
### Define Management Units (MUs)

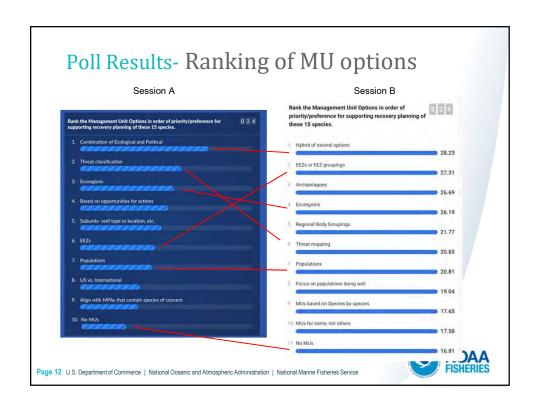
Appropriate when threats, management authority, and/or population viability may differ across geographic areas requiring tailored management actions.

Management Units vs. Recovery Units.

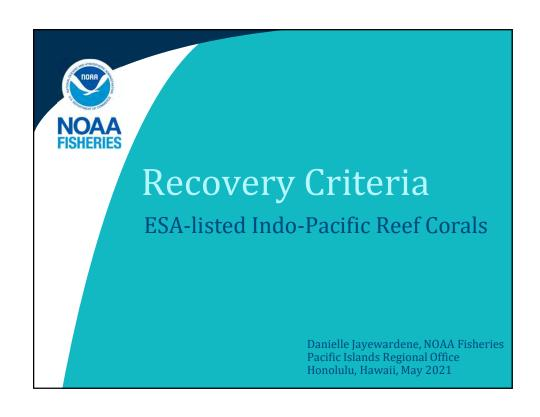


Page 10 U.S. Department of Commerce | National Oceanic and Atmospheric Administration | National Marine Fisheries Service









### Recovery Criteria:

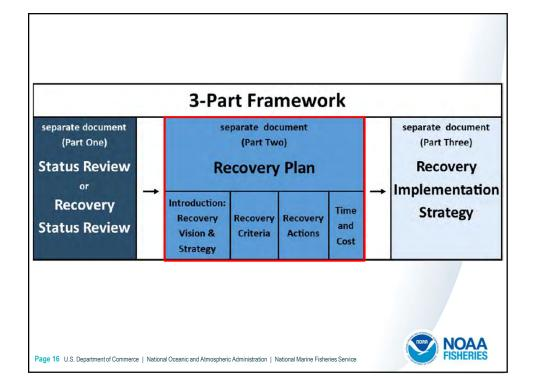
Spell out the anticipated conditions for the species to achieve recovery (and for delisting to occur)

Serve as the structuring element of the recovery plan and guide the development of recovery actions

Measure progress toward delisting

Page 15 U.S. Department of Commerce | National Oceanic and Atmospheric Administration | National Marine Fisheries Service





## **RECOVERY PLAN**

Vision
Strategy
Goals
Objectives
Criteria
Actions

Page 17 U.S. Department of Commerce | National Oceanic and Atmospheric Administration | National Marine Fisheries Service



## **RECOVERY PLAN**

Vision

Strategy

Goals

**Objectives** 

Criteria

Actions

Page 18 U.S. Department of Commerce | National Oceanic and Atmospheric Administration | National Marine Fisheries Service



### **WORKING DRAFT Recovery Vision**

Populations of listed Indo-Pacific reef corals will be present and viable throughout as much of their historical ranges as future global- and local-scale environmental changes will allow, and may expand their ranges into new locations with more favorable habitat conditions in the future. The listed corals, and the coral reef ecosystems upon which they depend, will experience low levels of threats and will show increased resilience to global environmental changes.

Page 19 U.S. Department of Commerce | National Oceanic and Atmospheric Administration | National Marine Fisheries Service



## **RECOVERY PLAN**

Vision
Strategy
Goals
Objectives
Criteria
Actions

Page 20 U.S. Department of Commerce | National Oceanic and Atmospheric Administration | National Marine Fisheries Service







### **WORKING DRAFT Recovery Goals**

Protect self-sustaining populations throughout as much of the species' geographic and ecological ranges as possible, and conserve the coral ecosystem upon which the species depend, while sufficiently abating threats to warrant delisting of the species.

**Draft Interim Goal:** Prevent the species from reaching endangered status.

Page 23 U.S. Department of Commerce | National Oceanic and Atmospheric Administration | National Marine Fisheries Service



## **RECOVERY PLAN**

Vision
Strategy
Goals
Objectives
Criteria
Actions

Page 24 U.S. Department of Commerce | National Oceanic and Atmospheric Administration | National Marine Fisheries Service



## **WORKING DRAFT Recovery Objectives**

Objective 1: Ensure population viability of each species

**Objective 2:** Eliminate or sufficiently abate global and local threats to the species and the ecosystems upon which they depend

We need to establish criteria for each recovery objective



Page 25 U.S. Department of Commerce | National Oceanic and Atmospheric Administration | National Marine Fisheries Service

## **RECOVERY PLAN**

Vision
Strategy
Goals
Objectives
Criteria

Actions

Page 26 U.S. Department of Commerce | National Oceanic and Atmospheric Administration | National Marine Fisheries Service



### **Recovery Actions**

Are the prioritized, site-specific management actions to conserve, protect, manage, restore, and enhance species and their habitats, and most of all avoid or minimize threats, to facilitate the species ability to achieve the recovery criteria

Page 27 U.S. Department of Commerce | National Oceanic and Atmospheric Administration | National Marine Fisheries Services




## **RECOVERY PLAN**

Vision
Strategy
Goals
Objectives
Criteria
Actions

Page 28 U.S. Department of Commerce | National Oceanic and Atmospheric Administration | National Marine Fisheries Service



### **Development of Recovery Criteria**





Page 29 U.S. Department of Commerce | National Oceanic and Atmospheric Administration | National Marine Fisheries Service

### Recovery Criteria

- ❖ Need to be established for each recovery objective
- Must be "objective and measurable", and should be as temporally and spatially specific as possible:
  - ➤ *Objective* based on facts/best available science, unbiased, clear
  - ➤ *Measurable* quantitative or an easily interpreted qualitative gauge to measure progress



age 30 U.S. Department of Commerce | National Oceanic and Atmospheric Administration | National Marine Fisheries Service

### Recovery Criteria

**Demographic-Focused Criteria** (strongly recommended)

- Should be developed to address each of the Viability Parameters (VP) as provided in the Recovery Status Review
- ❖ Each representative unit (e.g. a management unit) can have unique recovery criteria

Page 31 U.S. Department of Commerce | National Oceanic and Atmospheric Administration | National Marine Fisheries Service



### Recovery Criteria

Threats-Based Criteria (required)

- ❖ Should be developed for the mitigation, reduction or elimination of threats, as they are the primary route to species recovery
- Must address stressors/threats assessed in the Recovery Status Review that are relevant to the species current and anticipated future condition
- Should be directly related to specific demographic or habitat-based criteria, and designed to facilitate the species being able to reach the demographic criteria

Page 32 U.S. Department of Commerce | National Oceanic and Atmospheric Administration | National Marine Fisheries Service



### Recovery Criteria

- ❖ Each criteria must have adequate justification addressing how it will improve demographic or threat conditions for the species to lead to recovery
- Where incorporation of delisting objectives and criteria are impracticable (not just difficult) at this time:
  - ➤ Need a scientifically and administratively defensible explanation about why
  - ➤ Consider providing a description of actions necessary and timelines needed in order to obtain the pertinent information to develop

Page 33 U.S. Department of Commerce | National Oceanic and Atmospheric Administration | National Marine Fisheries Service



### Recovery Criteria

#### Criteria and Delisting Species

- ❖ All Recovery Criteria need not be met to delist a species
- Meeting criteria does not automatically lead to delisting; instead depend on an evaluation of the "5 factors" outlined in ESA Section 4




Page 34 U.S. Department of Commerce | National Oceanic and Atmospheric Administration | National Marine Fisheries Service

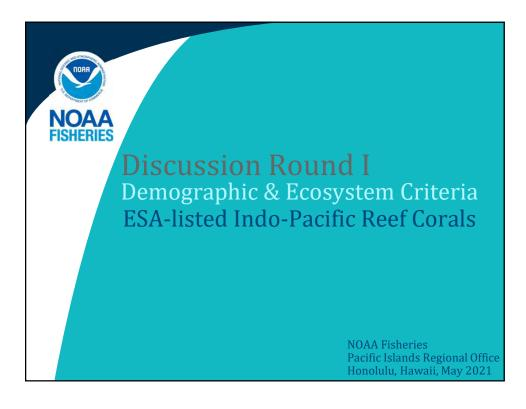
### Criteria Discussion Today

- 3 rounds of discussions:
  - Demographic Criteria (Round I)
  - Threats-based Criteria
    - Climate Change Threats (Round II)
    - Local Threats (Round III)
- High-level; concepts rather than specific language



Page 35 U.S. Department of Commerce | National Oceanic and Atmospheric Administration | National Marine Fisheries Service





### Discussion Round I Demographic & Ecosystem Criteria

### Objective

Gain your input on pros, cons and considerations related to species-specific demographic criteria *concepts*, and ecosystem criteria *concepts* 

#### Goal

Help determine which concepts to develop into criteria for inclusion in the recovery plan

Page 2 U.S. Department of Commerce | National Oceanic and Atmospheric Administration | National Marine Fisheries Service

### **Discussion Format**

- One large group, 35 min
- Add notes (anonymous) in two tables in Mural:
  - o Demographic-criteria
  - Ecosystem-criteria
- Poll
- Welcome questions and comment verbally or via chat
- Support team
- Public continue to listen-in

Page 3 U.S. Department of Commerce | National Oceanic and Atmospheric Administration | National Marine Fisheries Service

#### **Tables in Mural**

<b>DEMOGRAPHIC</b> species-specific criteria related to:	Pros?	Cons?	Species and/or MU differences?	Considerations:
Population Viability Analysis based thresholds and risks				
Abundance				
Distribution				
Genetic diversity				

ECOSYSTEM criteria related to:	Pros?	Cons?	Species and/or MU differences?	Considerations:
Live Coral Cover (%)				
Habitat (rugosity, complexity)				
Reef Extent				

Page 4 U.S. Department of Commerce | National Oceanic and Atmospheric Administration | National Marine Fisheries Service



### **Working Draft Recovery Objectives**

**Objective 1:** Ensure population viability of each listed species

**Objective 2:** Eliminate or sufficiently abate global and local threats to the listed species and the ecosystems upon which they depend

Page 5 U.S. Department of Commerce | National Oceanic and Atmospheric Administration | National Marine Fisheries Service

# Demographic Information est Information. Current information on the distributions (geographic, depth, US). n for the 15 listed species (summarized from Section 3).

Table 1. Summary of Listed Species Information. Current information on the distributions (geographic, depth, US), abundances (relative, absolute, trend), and key threat information for the 15 listed species (summarized from Section 3).

Listed	Distribution			Abundance			Key Threat Susceptibilities (susc.), Exposures (exp.), Vulnerabilities		
Species	Geo1	Depth <sup>2</sup>	US3	Relative*	Absolute <sup>5</sup>	Trend6	(vuln.) currently and in the foreseeable future (FF, now to 2100)?		
Acropora globiceps	33	0-20	Yes	Rare to Common	654 million	Likely Decreasing	OW: High susc. + increasing exp. in FF = high vuln. in FF  OA/F/LBSP/CD/P/C&T: Some susc. + incr. exp. in FF = incr. vuln. in FF		
Acropora jacquelineae	19	10-50	Yes	Rare to Uncommon	32 million	Likely Decreasing	OW: High susc. + increasing exp. in FF = high vuln. in FF OA/F/LBSP/CD/P/C&T: Some susc. + incr. exp. in FF = incr. yuln. in FF		
Acropora lokani	21	8-25	No	Rare to Uncommon	19 million	Likely Decreasing	OW: High susc. + increasing exp. in FF = high vuln. in FF OA/F/LBSP/CD/P/C&T: Some susc. + incr. exp. in FF = incr. vuln. in FF		
Acropora pharaonis	20	5-44	No	Uncommon	≥millions	Likely Decreasing	OW: High susc. + increasing exp. in FF = high vuln. in FF OA/F/LBSP/CD/P/C&T: Some susc. + incr. exp. in FF = incr. yuln. in FF		
Acropora retusa	44	0-10	Yes	Rare to Common	540 million	Likely Decreasing	OW: High susc. + increasing exp. in FF = high vuln. in FF OA/F/LBSP/CD/P/C&T: Some susc. + incr. exp. in FF = incr. yuln. in FF		
Acropora rudis	9	3-30	No	Rare	≥millions	Likely Decreasing	OW: High susc. + increasing exp. in FF = high vuln. in FF OA/F/LBSP/CD/P/C&T: Some susc. + incr. exp. in FF = incr. yuln. in FF		
Acropora speciosa	42	12-40	Yes	Rare to Uncommon	19.2 million	Likely Decreasing	OW: High susc. + increasing exp. in FF = high vuln. in FF OA/F/LBSP/CD/P/C&T: Some susc. + incr. exp. in FF = incr. yuln. in FF		
Acropora tenella	32	6-110	No	Rare to Uncommon	5 million	Likely Decreasing	OW: High susc. + increasing exp. in FF = high vuln. in FF OA/F/LBSP/CD/P/C&T: Some susc. + incr. exp. in FF = incr. yuln. in FF		
Anacropora spinosa	20	5-15	No	Uncommon	≥millions	Likely Decreasing	OW/OA/F/LBSP/CD/P: Some susc. + incr. exp. in FF = incr. yuln. in FF		
Euphyllia paradivisa	27	6-75	Yes	Rare to Common	≥tens of millions	Likely Decreasing	OW/C&T: High susc. + increasing exp. in FF = high vuln. in FF OA/F/CD/P: Some susc. + incr. exp. in FF = incr. vuln. in FF		
Isopora crateriformis	30	5-12	Yes	Rare to Common	69.6 million	Likely Decreasing	OW: High susc. + increasing exp. in FF = high vuln. in FF OA/F/LBSP/CD/P/C&T: Some susc. + incr. exp. in FF = incr. yuln. in FF		
Montipora australiensis	37	2-30	No	Rare to Uncommon	30.5 million	Likely Decreasing	OW: High susc. + increasing exp. in FF = high vuln. in FF OA/F/LBSP/CD/P/C&T: Some susc. + incr. exp. in FF = incr. yuln. in FF		
Pavona diffluens	9	5-20	No	Rare to Uncommon	≥millions	Likely Decreasing	OW/OA/F/LBSP/CD/P/C&T: Some susc. + incr. exp. in FF = incr. vuln. in FF		
Porites napopora	26	3-15	No	Uncommon	≥millions	Likely Decreasing	OW/OA/F/LBSP/CD/C&T: Some susc. + incr. exp. in FF = incr. yuln, in FF		
Seriatopora aculeata	31	3-40	Yes	Uncommon	≥millions	Likely Decreasing	OW: High susc. + increasing exp. in FF = high yuln. in FF OA/F/LBSP/CD/P/C&T: Some susc. + incr. exp. in FF = incr. yuln. in FF		

Determined the state of the sta

#### **Demographic Information** Distribution Abundance Listed Species Geo<sup>1</sup> Depth<sup>2</sup> $US^3$ Relative4 Absolute<sup>5</sup> Trend6 Acropora 0-20 Yes Rare to 654 Likely million Common Decreasing globiceps Dietzel A, Bode M, Connolly SR, Hughes TR. 2021. The population sizes and global extinction risk of reef-building coral species at biogeographic scales. Nature Ecology & Evolution. https://doi.org/10.1038/s41559-021-01393-4 Page 7 U.S. Department of Commerce | National Oceanic and Atmospheric Administration | National Marine Fisheries Service

### **Ecosystem Information**

- Indo-Pacific coral reefs are generally in decline because of increasing anthropogenic disturbance and decreasing recovery times.
- Ecosystem Trends:
  - . Reductions in live coral cover.
  - · Changes in reef coral species composition.
  - · Habitat simplification.



Page 8 U.S. Department of Commerce | National Oceanic and Atmospheric Administration | National Marine Fisheries Service

#### **Recovery Criteria Examples**

 Demographic example (abundance) from Caribbean Acropora plan for Elkhorn coral:

Thickets are present throughout approximately 10 percent of consolidated reef habitat in 1 to 5 m water depth within the forereef zone. Thickets are defined as either a) colonies  $\geq 1$  m diameter in size at a density of 0.25 colonies per m2, or b) live elkhorn coral benthic cover of approximately 60 percent. Populations with these characteristics should be present throughout the range and maintained for 20 years.



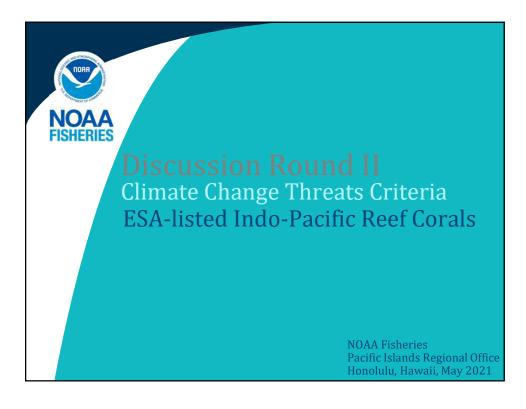
#### Recovery Criteria Examples

• Demographic example (abundance) from Caribbean *Acropora* plan for Elkhorn coral:

Thickets are present throughout approximately 10 percent of consolidated reef habitat in 1 to 5 m water depth within the forereef zone. Thickets are defined as either a) colonies  $\geq 1$  m diameter in size at a density of 0.25 colonies per m2, or b) live elkhorn coral benthic cover of approximately 60 percent. Populations with these characteristics should be present throughout the range and maintained for 20 years.

Ecosystem example (% live coral cover): Mean % live coral cover within the majority of the species' MUs is >X% for X number of consecutive decades, while maintaining X level of reef coral species diversity.





### Discussion Round II Climate Change Threats-Based Criteria

### Objective

Gain your input on pros, cons and considerations related to climate change threats-based criteria *concepts* 

### Goal

Help determine which concepts to develop into criteria for inclusion in the recovery plan

Page 12 U.S. Department of Commerce | National Oceanic and Atmospheric Administration | National Marine Fisheries Service

### **Discussion Format**

- One large group, 35 min
- Add notes (anonymous) in table in Mural
- Poll
- Welcome questions and comment verbally or via chat
- Support team
- Public continue to listen-in

Page 13 U.S. Department of Commerce | National Oceanic and Atmospheric Administration | National Marine Fisheries Service

### Table in Mural

CLIMATE CHANGE THREATS criteria related to:	Pros?	Cons?	Species and/or MU differences?	Considerations:
Global Mean Atmospheric carbon dioxide concentration (parts per million)				
Global Mean Surface Temperature (GMST)				
Ocean Warming (Degree Heating Weeks, degree Celsius)				
Ocean Acidification (aragonite saturation state levels)				

Page 14 U.S. Department of Commerce | National Oceanic and Atmospheric Administration | National Marine Fisheries Service

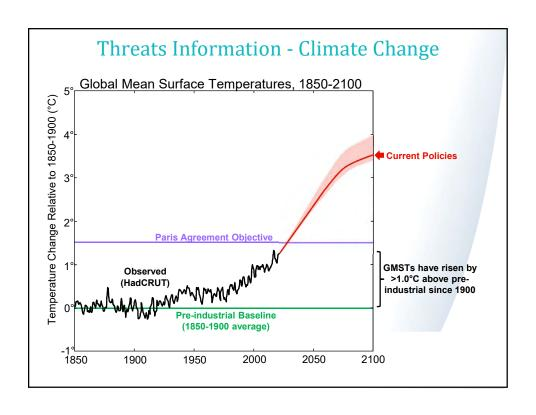


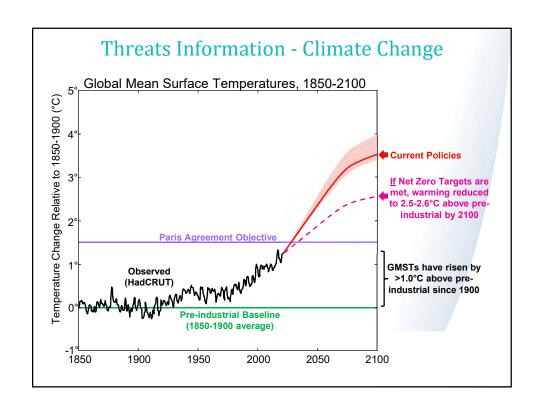
### **Working Draft Recovery Objectives**

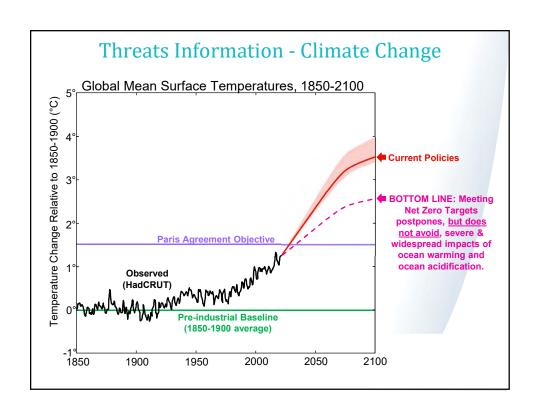
**Objective 1:** Ensure population viability of each listed species

**Objective 2:** Eliminate or sufficiently abate global and local threats to the listed species and the ecosystems upon which they depend

Page 15 U.S. Department of Commerce | National Oceanic and Atmospheric Administration | National Marine Fisheries Service







#### **Recovery Criteria Examples**

1. Global conditions example (atmospheric CO2):

Mean global atmospheric carbon dioxide concentration is no more than 350 parts per million for at least X consecutive years by year X.



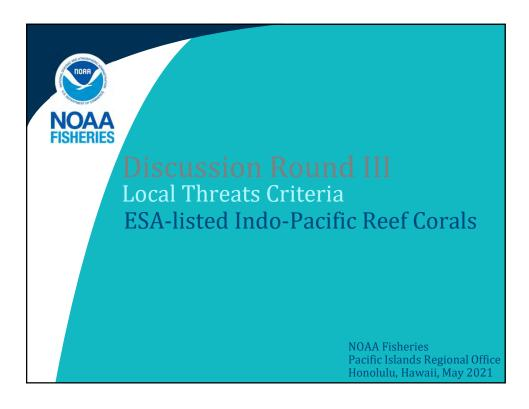
#### **Recovery Criteria Examples**

- 1. Global conditions example (atmospheric CO2):

  Mean global atmospheric carbon dioxide concentration is no more than 350 parts per million for at least X consecutive years by year X.
- 1. Ocean warming example from Caribbean *Acropora* plan for Elkhorn coral:

Sea surface temperatures across the geographic range have been reduced to Degree Heating Weeks less than 4; Mean monthly sea surface temperatures remain below 30°C during spawning periods.





### Discussion Round III Local Threats-Based Criteria

### Objective

Gain your input on pros, cons and considerations related to local threats-based criteria *concepts* 

#### Goal

Help determine which concepts to develop into criteria for inclusion in the recovery plan

Page 22 U.S. Department of Commerce | National Oceanic and Atmospheric Administration | National Marine Fisheries Service

### **Discussion Format**

- One large group, 35 min
- Add notes (anonymous) in table in Mural
- Poll
- Welcome questions and comment verbally or via chat
- Support team
- Public continue to listen-in

Page 23 U.S. Department of Commerce | National Oceanic and Atmospheric Administration | National Marine Fisheries Service

#### Table in Mural

LOCAL THREATS criteria related to:	Pros?	Cons?	Species and/or MU differences?	Considerations:
<u>LBSP</u> *: Measurable contaminant thresholds				
LBSP*: Minimum proportion of ranges well- protected				
LBSP*: Sufficient evidence not impeding				
<u>Disease</u> : Minimum prevalence				
Fishing Effects: Minimum proportion of ranges well-protected				

Page 24 U.S. Department of Commerce | National Oceanic and Atmospheric Administration | National Marine Fisheries Service



### Working Draft Recovery Objectives

**Objective 1:** Ensure population viability of each listed species

**Objective 2:** Eliminate or sufficiently abate global and local threats to the listed species and the ecosystems upon which they depend

Page 25 U.S. Department of Commerce | National Oceanic and Atmospheric Administration | National Marine Fisheries Service

#### Threats Information - Local Threats

- LBSP: Sediment, nutrients, and contaminants that run off from land onto coral reef areas.
- Observed and projected effects of land-based sediment, nutrients, and contaminants:
  - Historically, LBSP caused by agriculture, but more recently from logging, urbanization, etc.
  - Projected to worsen because of continued human population growth, urbanization, industrialization, land development, etc.
  - Bottom line = increases in land-based sources of sediment, nutrients, and contaminants.

NOAA FISHERIES

age 26 U.S. Department of Commerce | National Oceanic and Atmospheric Administration | National Marine Fisheries Service

#### Threats Information - Local Threats

- Fishing includes direct (habitat destruction) and indirect (herbivore removal) effects.
- Observed and projected direct and indirect effects of fishing:
  - Both direct and indirect effects of fishing on coral reefs have greatly increased in the last several decades, esp. near dense human populations.
  - Projected to worsen because of continued human population, demand for fish, and technological improvements in gear, boats, etc.
  - Bottom line = increase in direct and indirect effects of fishing.

Page 27 U.S. Department of Commerce | National Oceanic and Atmospheric Administration | National Marine Fisheries Service



#### Recovery Criteria Examples

1. Land-based sources of pollution example from Caribbean *Acropora* plan for Elkhorn coral:

[Interim Criteria] Develop quantitative recovery criteria through research. Based on 5 years of data, criteria will be established to reduce sources of nutrients, sediments, and contaminants to levels appropriate for recovery.



#### **Recovery Criteria Examples**

1. Land-based sources of pollution example from Caribbean *Acropora* plan for Elkhorn coral:

[Interim Criteria] Develop quantitative recovery criteria through research. Based on 5 years of data, criteria will be established to reduce sources of nutrients, sediments, and contaminants to levels appropriate for recovery.


2. Fishing example:

Within at least 80% of the species' MUs: (1) At least X% of the species' habitat is within no-take MPAs; and (2) of the remaining habitat, at least X proportion of the coral reef fisheries are well-managed, as defined by X.

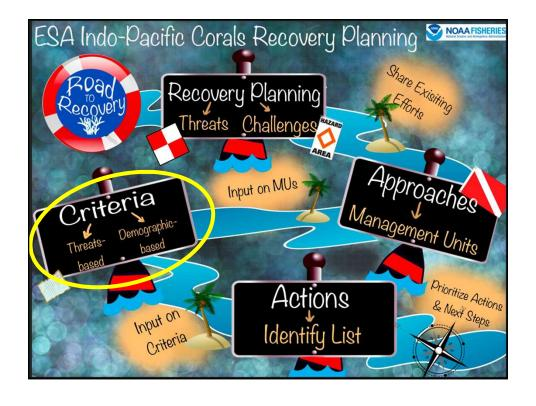


## **Session IV Presentations**

## ESA-listed Indo-Pacific Corals Recovery Planning Workshop May 2021







# **Recovery Criteria**

Spell out the anticipated conditions for the species to achieve recovery (and for delisting to occur)



Page 3 U.S. Department of Commerce | National Oceanic and Atmospheric Administration | National Marine Fisheries Service

# **RECOVERY PLAN**

Vision
Strategy
Goals
Objectives
Criteria

Actions



age 4 U.S. Department of Commerce | National Oceanic and Atmospheric Administration | National Marine Fisheries Service

# Recovery Criteria

Need to be established for each recovery objective

Must be "objective and measurable"

Page 5 U.S. Department of Commerce | National Oceanic and Atmospheric Administration | National Marine Fisheries Service



# Threats-Based Criteria

## (Required)

- Developed for the mitigation, reduction or elimination of threats
- Must address stressors/threats assessed in the Recovery Status Review
- Should be directly related to specific demographic or habitat-based criteria


# Demographic-Focused Criteria

# (Strongly recommended)


- Developed to address each of the Viability Parameters (VP)
- Each management unit can have unique recovery criteria


Page 6 U.S. Department of Commerce | National Oceanic and Atmospheric Administration | National Marine Fisheries Service




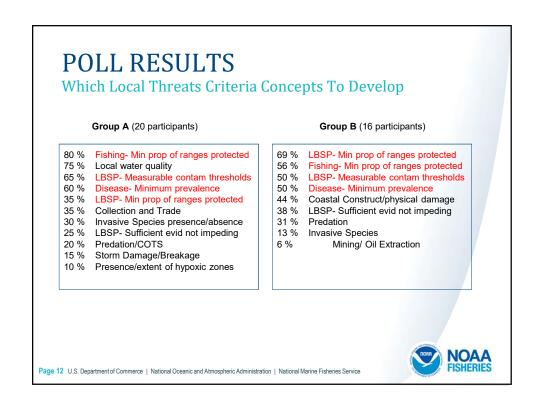


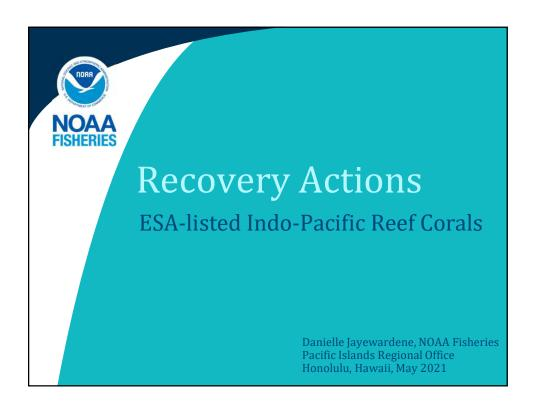
### **POLL RESULTS** Demographic & Ecosystem Criteria Concepts To Develop Group A (19 participants) Group B (16 participants) 100 % Abundance 68 % PVA based thresholds & risks Distribution 68 % Coral Vulnerability/Resilience 50 % PVA based thresholds & risks 44 % Live Coral Cover 53 % Demographic (size-based/reprod size) 47 % 44 % **Genetic Diversity** Live Coral Cover 42 % Abundance 38 % Abiotic Conditions 42 % Genetic Diversity 31 % 42 % Connectivity/Gene Flow 31 % Species richness/Biodiversity 37 % 25% Percent Algae cover (MA/turf) Habitat 32 % Community div/sp. richness/abund 19 % Reef Extent 21 % Conditions that favor sp of interest 19 % Herbivore Diversity/Density Reef Extent 6 % Critical Areas for Herbivore Life hist/bio Function-based: carbon fixation ETC Page 8 U.S. Department of Commerce | National Oceanic and Atmospheric Administration | National Marine Fisheries Service













# **Recovery Actions**

Are the prioritized, site-specific management actions to conserve, protect, manage, restore, and enhance species and their habitats, and most of all avoid or minimize threats, to facilitate the species ability to achieve the recovery criteria

- Recovery Criteria guide the development of recovery actions
- ❖ Recovery actions should reflect the *Recovery Strategy*



Page 15 U.S. Department of Commerce | National Oceanic and Atmospheric Administration | National Marine Fisheries Service

# Criteria Concepts:

- Demographic Criteria
  - Abundance
  - Distribution
  - PVA Based Thresholds & Risks
  - Genetic Diversity
- Ecosystem Criteria
  - Live Coral Cover
- Climate Change Threats-Based Criteria
  - Ocean Warming
  - Ocean Acidification
  - Atmospheric CO2 concentration
- Local Threats-Based Criteria
  - LBSP- Measurable contaminant Thresholds
  - LBSP- Minimum Proportion of Ranges Well Protected
  - Fishing- Minimum Proportion of Ranges Well Protected
  - Disease- Minimum Prevalence


Page 16 U.S. Department of Commerce | National Oceanic and Atmospheric Administration | National Marine Fisheries Service





# **Recovery Approaches Build** on Define Ecosystem-2 Pronged plan Approach to **Existing** Management Actions Units **Efforts** Ranges largely outside US ✓ Sp. specific data deficiency **Species ID Uncertainty Changing Taxonomy Main Climate Change Threat** Many Additional Local Threats **Recovery Timeframe**

Page 18 U.S. Department of Commerce | National Oceanic and Atmospheric Administration | National Marine Fisheries Service

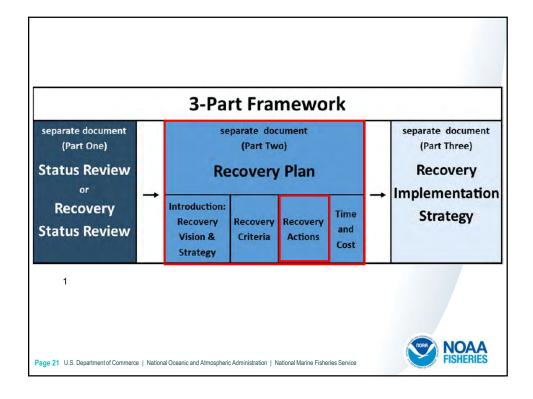


# **Actions vs Activities**

- Recovery "actions" are high-level, focused on what is needed strategically to achieve recovery (as delineated by the Recovery Criteria), and general enough to allow some flexibility in how they are implemented
- Recovery "activities" are the actual on-the-ground specific activities necessary to complete the recovery actions, and will identify the how, when and by whom (all activities must relate to an action)



Page 20 U.S. Department of Commerce | National Oceanic and Atmospheric Administration | National Marine Fisheries Service



# **Recovery Actions**

- Actions should be identified that alleviate those threats provided in the threats assessment in the Recovery Status Review
- The relative impact of each threat, as identified in the *Recovery Status Review*, should be used to optimize which threats need to be addressed, and in what order



Page 22 U.S. Department of Commerce | National Oceanic and Atmospheric Administration | National Marine Fisheries Service

# **Threats**

- Ocean warming
- Ocean acidification
- Fishing
- Land-based sources of pollution
- Coral disease
- Predation
- Collection & Trade
- Sea-level rise
- Other threats
- Interactions of Threats



Page 23 U.S. Department of Commerce | National Oceanic and Atmospheric Administration | National Marine Fisheries Service

# Types of Recovery Actions:

- Measures to reduce, abate, eliminate a threat
- Interventions
- Restoration
- Research
- Monitoring
- Education and outreach
- Coordination
- ❖ Adaptive Management



Page 24 U.S. Department of Commerce | National Oceanic and Atmospheric Administration | National Marine Fisheries Service

# **Recovery Actions:**

- Should be discrete and action oriented:
  - **>** Beginning point
    - The current status with respect to a particular parameter
  - > Endpoint
    - What the recovered state looks like for that parameter
  - > Direction
    - This is the action itself—how to get from the current to the recovered state
- ❖ All actions must include a verb



Page 25 U.S. Department of Commerce | National Oceanic and Atmospheric Administration | National Marine Fisheries Service

# Example of an Action:

Implement U.S. and International measures to reduce greenhouse gas emissions to limit atmospheric CO2 concentrations to the level needed for coral recovery.



age 26 U.S. Department of Commerce | National Oceanic and Atmospheric Administration | National Marine Fisheries Service

# Site Specificity

- Actions should be site-specific, but there is discretion as to how the geographical component is identified and described (e.g., could be basin-wide)
- The geographical component should capture the geographic extent relevant to the species needs.

Page 27 U.S. Department of Commerce | National Oceanic and Atmospheric Administration | National Marine Fisheries Service




# **Prioritization of Actions**

Recovery actions must be prioritized to ensure actions are implemented in an order that is most effective for achieving species recovery



Page 28 U.S. Department of Commerce | National Oceanic and Atmospheric Administration | National Marine Fisheries Service



# Discussion Round I Actions to Address Climate Change Threats

# Objective

Gain your ideas on actions to take to address climate change threats

# Goal

Help develop a list of recovery actions for inclusion in the recovery plan

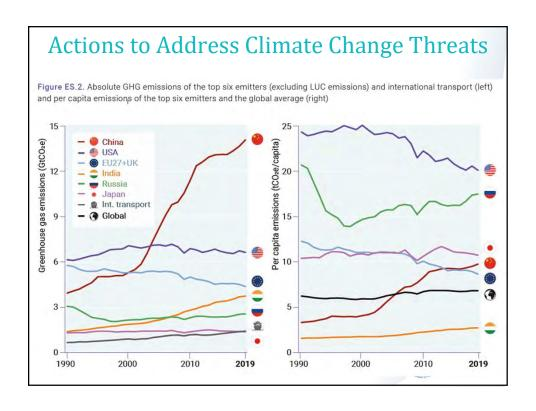
Page 1 U.S. Department of Commerce | National Oceanic and Atmospheric Administration | National Marine Fisheries Service

# **Discussion Format**

- One large group, 30 min
- Add notes (anonymous) in the table in Mural
- Encourage questions and comments verbally or via chat
- A team to support
- Public continue to listen-in

Page 2 U.S. Department of Commerce | National Oceanic and Atmospheric Administration | National Marine Fisheries Service

Action High level	Activities Specific activities necessary to complete action	Considerations E.g. Partners, Location, Challenges, Time, Cost
Implement U.S. and International measures to reduce greenhouse gas emissions to limit atmospheric CO2 concentrations to the level needed for coral recovery.	E.g.: Work with federal, state, and local government agencies and the private sector to develop and support renewable energy.	
Develop and Implement measures to reduce ocean warming and ocean acidification such as carbon sequestration and geoengineering.		
Research, develop and implement interventions to increase the persistence and resilience of reef-building corals & coral reefs to climate change threats.		
Conduct strategic research to better understand the impacts of thermal stress and acidification on listed corals.		
Implement outreach and education strategies to raise awareness on the importance of controlling climate change for listed corals.		



# **Actions to Address Climate Change Threats**

- Reduce GHG Emissions:
  - US is #1 per capita emitter.
  - But US emits 13% of global GHGs.

# **Actions to Address Climate Change Threats**

- Reduce GHG Emissions:
  - US is #1 per capita emitter.
  - But US emits 13% of global GHGs.
- Other GHG-related Measures:
  - Carbon Sequestration, AKA CO2 Removal.
  - · Climate Engineering, AKA Geoengineering.



https://gbrrestoration.org/program/cooling-and-shading

# **Actions to Address Climate Change Threats**

- Reduce GHG Emissions:
  - US is #1 per capita emitter.
  - But US emits 13% of global GHGs.
- Other GHG-related Measures:
  - Carbon Sequestration, AKA CO2 Removal.
  - Climate Engineering, AKA Geoengineering.
- Interventions to increase the persistence and resilience of reef-building corals & coral reefs:
  - Many types (genetic, physiological, popn, community, environmental, NASEM 2019).
  - E.g., Australia's Reef Restoration and Adaptation Program's research.

# **Actions to Address Climate Change Threats**

 Action: Reduce greenhouse gas emissions to limit atmospheric CO2 concentrations to the level needed for coral recovery.




Page 8 U.S. Department of Commerce | National Oceanic and Atmospheric Administration | National Marine Fisheries Service

# **Actions to Address Climate Change Threats**

- Action: Reduce greenhouse gas emissions to limit atmospheric CO2 concentrations to the level needed for coral recovery.
  - Activity: Convert government vehicle fleets (e.g., US federal fleet = 645,000 gasoline vehicles) to electric vehicles by Year X.
  - Activity: Work with federal, state, and local government agencies and the private sector to develop and support renewable energy.

U.S. Department of Commerce | National Oceanic and Atmospheric Administration | National Marine Fisheries Service



# Discussion Round II Actions to Address Local Threats

# Objective

Gain your ideas on actions to take to address local threats

# Goal

Help develop a list of recovery actions for inclusion in the recovery plan

Page 11 U.S. Department of Commerce | National Oceanic and Atmospheric Administration | National Marine Fisheries Service

# **Discussion Format**

- Two Break-Out Groups (same topic), 30 min
- Add notes in the table in Mural
- Encourage questions and comments verbally or via chat
- A team to support
- Public continue to listen-in

Page 12 U.S. Department of Commerce | National Oceanic and Atmospheric Administration | National Marine Fisheries Service

Action High level	Activities Specific activities necessary to complete action	Considerations E.g. Partners, Location, Challenges, Time, Cost
Address Sewage Discharges Throughout the Species' Ranges.	E.g.: Identify, determine, and implement appropriate mechanisms for sewage disposal in the U.S. and Caribbean.	
Develop and Implement watershed/land use management plans to control the effects of land-based sources of pollution on the listed coral species and their reef ecosystem		
Study Organismal Response to Nutrients and Contaminants and Implement Appropriate Remedies		
Implement measures to reduce direct and indirect effects of fishing on listed corals.		
Respond to, control, and minimize effects of coral disease events on listed corals.		
Conduct research to better understand the mechanisms, vectors, and impacts of diseases on listed corals.		
Implement measures to reduce the effects of coral collection and trade on listed corals.		

# **Actions to Address Local Threats**

· Land-based sources of pollution:

Page 13 U.S. Department of Commerce | National Oceanic and Atmospheric Administration | National Marine Fisheries Service

- Sediment
- Nutrients
- Contaminants
- Fishing:
  - Direct Effects
  - Indirect Effects
- Coral disease
- Collection & Trade:
  - International/live
  - Domestic/dead
- Predation



Page 14 U.S. Department of Commerce | National Oceanic and Atmospheric Administration | National Marine Fisheries Service

# **Actions to Address Local Threats**

- Action: Address Sewage Discharges Throughout the Species' Ranges.
  - Activity: Identify, determine, and implement appropriate mechanisms for sewage disposal in the U.S. and Caribbean.
  - Activity: Develop and Implement Effective Watershed/Land Use Management Plans for the Protection of Coral Reefs.

Page 15 U.S. Department of Commerce | National Oceanic and Atmospheric Administration | National Marine Fisheries Service



# **Actions to Address Local Threats**

- Action: Respond to, Control, and Minimize Effects of Disease Events.
  - Activity: Identify and protect apparently resistant and/or resilient areas.
  - Activity: Develop capacity to respond to disease events.
  - Activity: Develop and test effective mitigation approaches.
  - Activity: Take mitigative action.

NOAA FISHERIES

age 16 U.S. Department of Commerce | National Oceanic and Atmospheric Administration | National Marine Fisheries Service

# **Actions to Address Local Threats**

- Action: Remove the snail *Coralliophila abbreviata* from appropriate sites.
  - Activity: Develop guidelines to ensure snail removal projects are conducted at appropriate sites by appropriate experts, and include appropriate data collection and evaluation in order to optimize removal efforts.
  - Activity: Proceed with snail removal projects according to these new guidelines.



Page 17 U.S. Department of Commerce | National Oceanic and Atmospheric Administration | National Marine Fisheries Service

Blank

# Discussion Round III Actions To Address Demographic & Ecosystem Factors

# Objective

Gain your ideas for actions to address demographic and ecosystem factors

# Goal

Help develop a list of recovery actions for inclusion in the recovery plan

Page 19 U.S. Department of Commerce | National Oceanic and Atmospheric Administration | National Marine Fisheries Service

# **Discussion Format**

- One large group, 30 min
- Add notes (anonymous) in the table in Mural
- Encourage questions and comments verbally or via chat
- A team to support
- Public continue to listen-in

Page 20 U.S. Department of Commerce | National Oceanic and Atmospheric Administration | National Marine Fisheries Service

Actions to Address Species Demographic & Ecosystems Factors			
Action High level	Activities Specific activities necessary to complete action	Considerations E.g. Partners, Location, Challenges, Time, Cost	
Develop and support monitoring programs to collect data on the demographic factors of listed species, and on their coral reef ecosystems.	E.g.: Develop and implement a range-wide monitoring program.		
Based on monitoring results, conduct appropriate population enhancement of listed species.			
Restore, Protect, and Enhance Ecosystem Integrity and Function			
Develop coral reef mapping/inventory tools.			
Conduct strategic research on species' biology/ecology.			
Coordinate Recovery Implementation.			
Page 21 U.S. Department of Commerce   National Oceanic	and Atmospheric Administration   National Marine Fisheries Serv	NOAA FISHERIES	

# Actions to Address Species Demography & Ecosystems

- Species monitoring in most/all of the eventual Management Units.
- If appropriate, population enhancement.




Page 22 U.S. Department of Commerce | National Oceanic and Atmospheric Administration | National Marine Fisheries Service

# Actions to Address Species Demography & Ecosystems

- Species monitoring in most/all of the eventual Management Units.
- If appropriate, population enhancement.
- Monitoring of habitat and/or ecosystem characteristics.
- If appropriate, habitat and/or ecosystem enhancement.

Page 23 U.S. Department of Commerce | National Oceanic and Atmospheric Administration | National Marine Fisheries Service





# Actions to Address Species Demography & Ecosystems

- Action: Conduct Active Population Enhancement:
  - Activity: Develop and implement a comprehensive restocking plan.
  - Activity: Stabilize/reattach both storm-generated and anthropogenic fragments.
  - Activity: Enhance genotypic diversity in known genotypically depauperate populations.
  - Activity: Develop ex situ conservation of corals and related organisms.
  - Activity: Enhance survival of recruits.
  - Activity: Conduct applied population enhancement research.

# Actions to Address Species Demography & Ecosystems

- Action: Monitor the Species and Their Environments.
  - Activity: Develop and implement a rangewide monitoring program.
- Action: Develop Mapping Products.
  - Activity: Develop remote sensing tools.



Page 26 U.S. Department of Commerce | National Oceanic and Atmospheric Administration | National Marine Fisheries Service



# Prioritization of Actions & Next Steps

**ESA-listed Indo-Pacific Reef Corals** 

NOAA Fisheries Pacific Islands Regional Office Honolulu, Hawaii, May 2021

# **Prioritization of Actions**

Recovery actions must be prioritized to ensure actions are implemented in an order that is most effective for achieving species recovery.

- Priority 1- major threats, prevent extinction
- Priority 2- major threats, prevent population decline, fill knowledge gaps
- Priority 3- non-major threats, to maintain increasing pr stable population to achieve delisting criteria, fill remaining knowledge gaps, monitoring to demonstrate criteria met

Page 2 U.S. Department of Commerce | National Oceanic and Atmospheric Administration | National Marine Fisheries Service

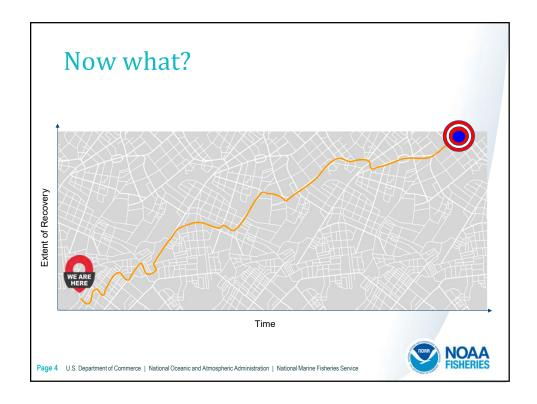


# **POLL**

What do you think are the priority actions?



Page 3 U.S. Department of Commerce | National Oceanic and Atmospheric Administration | National Marine Fisheries Service



# Workshop Goal

Connect stakeholders and experts to harness their collective expertise, creativity, and ingenuity to inform NMFS development of an effective and practical recovery plan for ESA listed Indo-Pacific corals.

Page 5 U.S. Department of Commerce | National Oceanic and Atmospheric Administration | National Marine Fisheries Service



# **Desired Workshop Outcomes**

- Participants informed and able to engage in the recovery planning discussions relevant to the ESA listed Indo-Pacific corals.
- Draft list of options for determining management units.
- Draft list of recovery criteria concepts.
- Draft list of recovery actions.
- Draft priority ranking of the drafted list of recovery actions.
- Create connections and relationships with invited participants to enable continued conversations beyond the workshop.

Page 6 U.S. Department of Commerce | National Oceanic and Atmospheric Administration | National Marine Fisheries Service



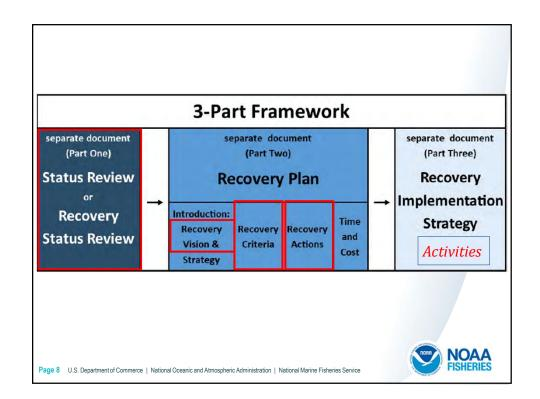
# **Next Steps for Recovery Planning**

- Solicit expert input
  - Working groups
  - Potentially another "mini" workshop
  - Ad-hoc consultations
- Develop the Recovery Plan/s (inl. RSR & RIS)
  - Draft (Public Review & Comment)
  - o Final
- Implement the recovery actions
- Update/Revise

# Throughout, build partnerships



Page 7 U.S. Department of Commerce | National Oceanic and Atmospheric Administration | National Marine Fisheries Service



# Google Form If and how would you like to be involved as we move forward? Post-Coral Recovery Workshop Engagement Survey \*\*Noved\*\* \*\*Noved\*\*

Page 9 U.S. Department of Commerce | National Oceanic and Atmospheric Administration | National Marine Fisheries Service

